# 50<sup>th</sup> वार्षिक प्रतिवेदन ANNUAL REPORT

# 2011-12



National Institute for Micro, Small and Medium Enterprises An organisation of the Ministry of MSME, Government of India Yousufguda, Hyderabad 500 045

# CONTENTS

CHAPTER N	<u>Io.</u>	<u>Page No.</u>
Ι	INTRODUCTION	01
Π	GROWTH AND PERFORMANCE	10
III	SKILL DEVELOPMENT PROGRAMMES UNDER ASSISTANCE TO TRAINING INSTITUTIONS (ATI)	16
IV	ACTIVITIES OF THE INSTITUTE	20
V	USE OF OFFICIAL LANGUAGE	31
VI	VIGILANCE ACTIVITIES	32
VII	CITIZENS' CHARTER AND RIGHT TO INFORMATION (RTI) ACT	33
VIII	<ul> <li>ANNEXURES</li> <li>1. Announced National Programmes</li> <li>2. Seminars and Workshops</li> <li>3. International Programmes</li> <li>4. Research and Consultancy Projects</li> <li>5. Performance Indicators since inception</li> <li>6. Alumni of participants of International Programmes</li> </ul>	35 36 41 43 45 46 48
IX	FINANCIAL STATEMENTS Statutory Auditors Report Balance Sheet as at 31 <sup>st</sup> March, 2012 Income and Expenditure for the year 2011-12 Schedules forming part of Balance Sheet as at 31 <sup>st</sup> March, 212 Schedules forming part of Income and Expenditure for the year 2011-12 Schedule 24: Significant Accounting Policies Schedule 25: Notes to Accounts Receipts and Payments for the year ending 31 <sup>st</sup> March, 2012	51 52 54 55 56 64 67 67 70

# CHAPTER – 1

# **INTRODUCTION**

#### **1.1. BACKGROUND**

1.1.1. Following the recommendations of the Working Group on the Third Five Year Plan for Small Scale Industries, the Government of India had decided to set up an autonomous institution for the SSIs. Accordingly, "Central Industrial Extension Training Institute (CIETI)" was created in Delhi in October 1960 as a Department of the Central Government under the Ministry of Commerce and Industry. The main objective was to provide training to the personnel of the Central Small Industries Organization as well as of the departments of industries of the State Governments.

1.1.2. In 1962, in pursuance of Resolution No.27-SSI(C)(6)/62 dated 30th July 1962 of the Ministry of Commerce and Industry of the Government of India, the CIETI was shifted to Hyderabad and converted into an autonomous Society, registered under the Hyderabad Societies Registration Act No. I of 1350 Fasli in the name and style of "Small Industry Extension Training (SIET) Institute", Hyderabad. All the functions of the CIETI were, with effect from the forenoon of 1st July 1962, taken over by the "Small Industry Extension Training Institute" and the CIETI ceased to function as a Government Department from the afternoon of the 30th June 1962.

1.1.3. Consequent upon recognition of the Institute as a Centre of Excellence by UNIDO, the Government of India has changed the name of the Institute as "National Institute of Small Industry Extension Training" (nisiet) with effect from 28th September, 1984.

1.1.4. Pursuant to the enactment of MSMED Act, 2006, the name of the Institute has again been changed as "National Institute for Micro, Small and Medium Enterprises" (**ni-msme**) with effect from 11th April, 2007.

1.1.5. The objectives for which the Society was established were promotion and development of micro, small and medium enterprises and enhancement of their competitiveness through the following activities:

- to provide, supervise and plan training for persons engaged in MSME enterprise development and management activities
- to undertake, sponsor or plan research programmes related to the development of MSMEs, and
- to enter into and execute technical agreements & assistance with international or other organisations for the provision of services for the development of MSME sector
- · to offer and organize educational programmes in the promotion of micro, small and medium enterprises

1.1.6. The vision of the Institute is to emerge as a global centre of excellence for creation, sustenance and growth of MSMEs and to impact the growth and development of MSMEs through services in the areas of policy, entrepreneurship, technology, information, education, management and extension.

1.1.7. The management of the Institute rests with the Governing Council and the Executive Committee, appointed by the Government of India. The Hon'ble Minister of MSME, Government of India is the Chairman of the Governing Council; the Secretary to the Government of India, Ministry of MSME is the Chairman of the EC and the Additional Secretary and Development Commissioner (MSME) is the Vice-Chairman, of Executive Committee.

1.1.8. The Executive Committee acts through the Director General, who is the academic and executive head of the Institute. Dr. C. Kondaiah was the Director General untill 30th June, 2011. Consequent upon his retirement Mr. P. Udaya Shanker became the Director General in-charge.

# **1.2. THRUST AREAS**

1.2.1. In line with the national objective of economic development through industrialization, and based on the expertise that is available, the Institute has identified some thrust areas that need emphasis and exploration. These are:

- \* Entrepreneurship Development & Research
- \* Women Entrepreneurship
- \* Technology Upgradation & Transfer
- \* Policy Issues
- \* NGO Networking
- \* Environment Concerns
- \* Cluster Development
- \* Management Consultancy
- \* Quality Management Services
- \* Financial Services
- \* Information Services

1.2.2. The Institute is adopting growth oriented administrative and policy measures in total correspondence to the national objective of industrial development, thereby expanding its activities to include help and support to medium, small and micro enterprises in particular. The Institute tries to focus its activities through:

- \* Training
- \* Research
- \* Consultancy
- \* Education
- \* Information Services, and
- \* Information Technology Services

1.2.3. Enterprise promotion and entrepreneurship development being the central focus of **ni-msme's** functions, the Institute's competencies converge on the following aspects:

- Enabling enterprise creation
- · Capacity building for enterprise growth and sustainability
- Creation, development and dissemination of enterprise knowledge
- Diagnostic and development studies for policy formulation
- · Empowering the under-privileged through enterprises



**ni-msme**, Hyderabad

1.2.4. Following is the functional spectrum of the Institute.

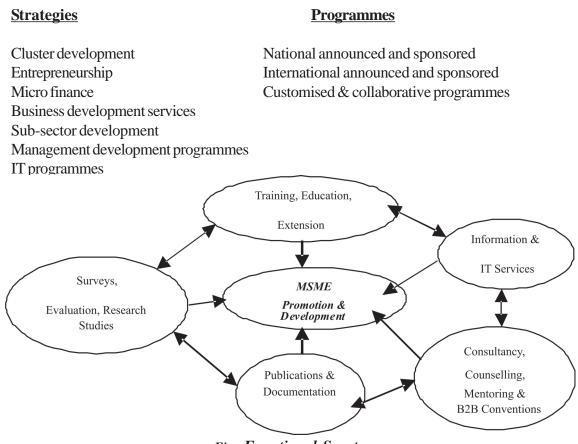


Fig: Functional Spectrum

1.2.5. The faculty at **ni-msme** is knowledge-rich with accrued experience and tested expertise, lending the edge of quality to the specialised and innovative training programmes, seminars and workshops organised by the Institute.

1.2.6. Spacious and ultra-modern air conditioned classrooms and conference halls with state-of-the-art instructional and functional gadgets – high resolution LCD projectors, computers with specific software for cutting edge IT courses, advanced laptops, marker boards in addition to in-plant training make learning at **ni-msme** a memorable experience.

# **1.3. PROGRAMMES AND OTHER SERVICES**

## 1.3.1. Announced National Programmes

**ni-msme** offers and conducts regular training programmes for the development of MSMEs within the country as well as in other developing countries. The regular programmes range from one week to 12 weeks, in different disciplines to suit the requirements of client organisations.

Information Technology programmes for the educated unemployed youth are being conducted to develop their skills. IT programmes are also conducted for the benefit of employees/executives of the sponsoring organisations.

# 1.3.2. Sponsored National Programmes

Training programmes are also conducted at the request of client organisations as per their needs. Such programmes are conducted on-campus and off the campus.

# 1.3.3. Outstation Programmes

Entrepreneurs/industrialists are tapped in the customised off-campus programmes at the sponsorship or initiative of the Small Industry Associations of different districts/States or other organisations, at client-preferred locations.

# 1.3.4. Seminars and Workshops

Theme based seminars and workshops on different subjects in accordance with the Government policy on MSME sector, are also conducted on the campus.



# 1.3.5. Announced and Sponsored International Programmes

Long-term programmes are offered and conducted to suit the needs of the developing countries. Customised programmes at the request of sponsoring organisations like CFTC, MEA, ILO and UNIDO, BSCIC, ARB Bank (Ghana), and Central bank of Srilanka etc., are also conducted.

# 1.3.6. Research & Consultancy

**ni-msme** has a long and considerable experience in conducting research studies, which has contributed significantly to accomplishing its objectives. The research projects so far taken up are multifaceted, dealing with micro and macro aspects of small enterprise management, extension, development and promotion.

With long experience in conducting a wide variety of studies relating to assessment, evaluation, impact, problems, identification – diagnostic and problem solving approaches, behavioural aspects, marketing and other managerial aspects-modernisation, technology transfer, etc., **ni-msme** is continuing to serve its clientele through its research activities.

# 1.3.7. Information & Library Services

**ni-msme's** Small Enterprises National Documentation Centre (SENDOC) has been suitably strengthened to provide a comprehensive database on domestic as well as international business opportunities, trade enquiries, regulatory systems, etc., of value to the MSME entrepreneurs. Such database services are also offered online to MSME associations in the country.

The Institute's library services are being utilised by a large number of members during the working hours as well as before and after hours.

# **1.3.8.** Publications

**ni-msme** publishes a spectrum of journals and books as part of its academic activities. SEDME journal, a well-known quarterly, Techman, Management Digest, and other journals supplement the training inputs.

# 1.3.9. Campus

Set amidst a sprawling, serene campus, **ni-msme** is ideally located for academic and training pursuits. Natural and peaceful surroundings, perfect landscaping and lush greenery compete with each other to help the participants relax in mind and body. Spacious and ultra-modern air-conditioned classrooms and conference halls with state-of-the-art instructional and functional gadgets, computers with specific software for cutting edge IT courses, advanced laptops and other instructional tools make learning at **ni-msme** an engaging pursuit.

ni-msme, Hyderabad

The physical academic infrastructure includes the following units:

- · Conference Hall : 350 persons capacity
- Multi-purpose Hall : 125 persons capacity
- $\cdot$  18 Lecture Halls : 30 40 persons capacity (each)
- · Faculty work-stations with support services

# 1.3.10. Guest Room Complex



Clean and comfortable guest rooms that can accommodate over 250 guests, with modern amenities and facilities on par with international standards, clean and hygienic cuisine make the Institute's hostel complex a home away from home for the participants. The attached hospitality wing has the following features:

- Multi-cuisine mess with 3 dining halls
- · Accommodation -130 rooms to accommodate 260 persons
- Guests and participants are accommodated in a/c or non a/c rooms, with suites for VIPs and dignitaries
- · All rooms provided with TV, Wi-Fi, and telephone





Construction of an additional floor (II floor) over D, E & F guest room blocks at an estimated cost of ₹. 3.35 crore, as approved by the Ministry was taken up during the year 2009-10. The construction was entrusted to Central Public Works Department (CPWD). The additional floor was completed and rooms are in use.

## 1.3.11. Sports and Games

A Jogging Track and Gym for the fitness freaks, Tennis and Volleyball courts for the outdoor sports lovers, indoor facility for Badminton, Table Tennis, Chess and Carroms are provided within the campus.

# 1.3.12. Recreational Facilities

Kalangan, the amphitheatre provides an ideal platform for staging entertainment items and for show-casing the creative talents of the participants.

*MUSINGS* is another ideal outdoor location in the campus set amidst tall trees with a pond, best suited for get-togethers.

UTSAV, VANASTHALI and PRERANA are other locations ideal for outdoor and indoor meetings and social gatherings.

# **1.4. ORGANISATIONAL SET-UP**

1.4.1. The management of the Institute rests with the Governing Council and the Executive Committee, appointed by the Government of India.

1.4.2. The Hon'ble Minister of MSME, Government of India is the Chairman of the Governing Council. The Secretary to the Government of India, Ministry of MSME is the Chairman and the Additional Secretary and Development Commissioner (MSME) is the Vice-Chairman of the Executive Committee.

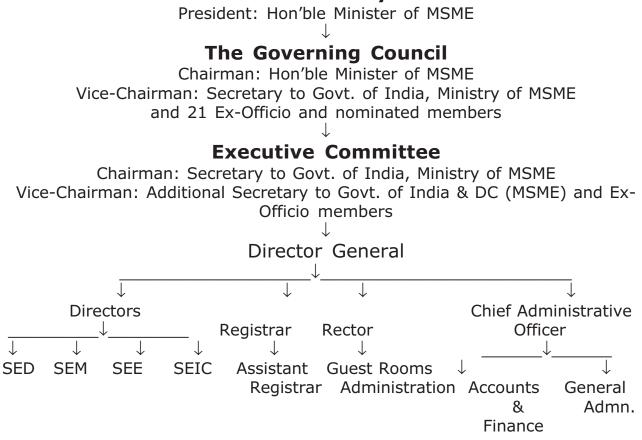
1.4.3. The Executive Committee acts through the Director General, who is the academic and executive head of the Institute. Mr. M. Chandrasekhar Reddy is the current Director General.

1.4.4. The Hon'ble Minister of Micro, Small and Medium Enterprises is the President of the Society. Fortynine meetings of the Society were held and the 50th meeting is scheduled to be held in the Golden Jubilee Celebrations Year, 2012-13.

1.4.5. The Director General is the Head of the Institute and the Member-Secretary of the Executive Committee and the Governing Council. The Director General is assisted by the Directors of Schools of Excellence and the Registrar in academic pursuits, and by the Chief Administrative Officer in overall administration and general administrative matters.



1.4.6. The organisational structure of the Institute is depicted in the following organogram:



The Society

## 1.4.7. Schools of Excellence

1.4.7.1. In acceptance of the recommendations of the Staff Inspection Unit, Department of Expenditure, Ministry of Finance, Government of India as also the Peer Review on the activities of the Institute, the existing Centres and Cells were formed into four theme-focused Schools which, as attachments, have twelve Centres and five Cells functioning. Each of these pursue a specific activity, designing tailor-made, collaborative programmes for the benefit of client organisations, entrepreneurship leaders, government, bureaucrats, public private partnership company executives, trainers and so on.

#### 1.4.7.2. School of Enterprise Development (SED)

#### Centres:

- · Centre for Industrial Planning and Development (C-IPD)
- Centre for Policy Research (C-PR)
- · National Resource Centre for MSME Cluster Development (NRCD)

#### Cells

- **nimsme** NGO Network (N-CUBE)
- Economic Investigation and Statistical Cell (EISC)

#### 1.4.7.3. School of Enterprise Management (SEM)

#### Centres:

- · Centre for Promotion of Advanced Management Practices (C-PAMP)
- Centre for Intellectual Property Rights (C-IPR)
- · Centre for Logistics and Integrated Materials Systems (C-LAIMS)
- · Centre for Environmental Concerns (C-ECo)
- · Centre for Industrial Credit and Financial Services (C-ICFS)

#### 1.4.7.4. School of Entrepreneurship and Extension (SEE)

#### Centres:

- · Centre for Entrepreneurship and Industrial Extension (C-EIE)
- Centre for Consultancy and Counselling (C-CC)

#### Cells:

- Employee Assistance Cell (EAC)
- Women Studies Cell (WSC)

# 1.4.7.5. School of Enterprise Information and Communication (SEIC)

#### Centres:

- · Centre for Communication and Information Technology (C-CIT)
- · Small Enterprises National Documentation Centre (SENDOC)

#### Cell:

• Live Projects Cell (LPC)

#### **1.4.8.** The staff strength of the Institute is indicated in the following table:

Group	Posts sanctioned	Posts filled	Post vacant
А	23	10	13
В	05	05	
С	97	80	17
Total	125	95	30

#### 1.4.9. Retirement on superannuation

S. No.	Name of employee	Designation	Date of retirement
1.	Shri N.R. Prasad Reddy	Associate Faculty Member	31.05.2011
2.	Shri Shaik Shali Pylman	Jr.Admn. Assistant	31.05.2011
3.	Shri G. Narasimha	MTA	31.05.2011
4.	Dr. C. Kondaiah	Director General	30.06.2011
5.	Shri K.Muralaiah Setty	Superintendent	30.06.2011
6.	Smt.P. Pushpavathamma	Sr. Admn. Assistant	30.06.2011
7.	Dr. G.P. Vallabh Reddy	Faculty Member	29.02.2012
8.	Smt. N. Hymavathi	Sr. Stenographer	31.03.2011

The following employees retired during the year:

# CHAPTER-II

# **GROWTH AND PERFORMANCE**

2.1. The National Institute for Micro, Small and Medium Enterprises since its inception as Small Industry Extension Training Institute was dependent on the Government of India for meeting its recurring and non-recurring expenditure every year.

2.2. The Institute from its inception (1962-63) till 31<sup>st</sup> March, 2012 (2011-12) has conducted 6,825 national and international training programmes/seminars and workshops imparting training to 2,28,925 participants besides 315 educational programmes benefiting 7,757 persons. In addition, 854 consultancy and research projects were also executed.

2.3. Pursuant to the recommendations of the 5th report of the Expenditure Reforms Commission and the directives from the Government of India, the Institute entered into new avenues of income sources and such efforts resulted in the Institute becoming self-supporting from 2001-02 in meeting its recurring expenditure every year. However, special grant for meeting expenditure, like implementation of 6th Pay Commission Recommended Pay Scales, etc. was extended as one time grant.

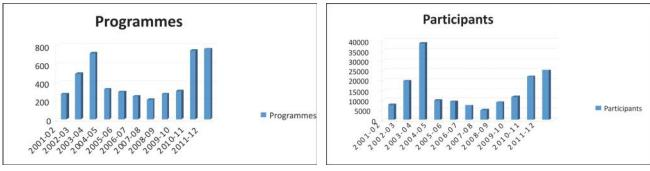
## 2.4. Physical performance from 2001-02 to 2011-12

Year		Number of Programmes and Projects		cipants trained
	Target	Achieved	Target	Achieved
2001-02	200	274	6030	7642
2002-03	225	498	6050	19637
2003-04	300	723	19516	38805
2004-05	222	329	6473	9939
2005-06	205	302	4120	9173
2006-07	251	255	4430	7235
2007-08	220	214	5000	5000
2008-09	220	278	6600	8878
2009-10	260	305	10000	11565
2010-11	713	756	21448	21912
2011-12	857	772	25016	25079

2.4.1. The target of number of programmes and participants and actual achievement of each year are indicated in the following table.

Table 1: Physical performance

ni-msme, Hyderabad 10



Graph 1: Programmes

Graph 2: Participants

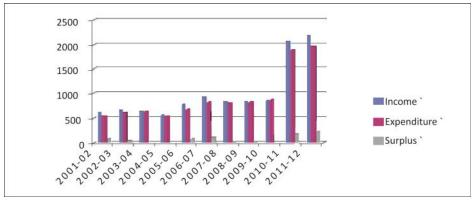
(₹ in lakh)

# 2.5. Financial Performance from 2001-02 to 2011-12

The target of income and actual achievement and surplus generated of each year are indicated in the following table.

Veer	Inc	Income		% of income	C1
Year	Target	Actual	Expenditure	recovery	Surplus
	₹	₹	₹		₹
2001-02	675.00	621.42	539.56	115.17	81.86
2002-03	701.00	646.25	605.94	106.35	40.31
2003-04	635.66	640.65	631.71	101.42	8.94
2004-05	692.95	561.38	558.40	100.53	2.98
2005-06	605.30	771.22	685.66	105.92	85.56
2006-07	636.15	933.79	827.66	112.82	106.13
2007-08	665.89	831.14	812.41	102.31	18.73
2008-09	752.00	833.60	823.85	101.18	9.75
2009-10	840.09	844.88	880.16	96.00	0.00
2010-11	1904.87	2052.49	1848.44	111.04	204.05
2011-12		2171.76	1950.84	111.32	220.92

Table 2: Financial performance



Graph 3: Financial performance

# 2.6. Physical Performance Indicators of last three years

2.6.1. During the reported year the programmes/projects increased by 2% to 772 against 756 in the previous year. Similarly, the number of participants had also registered an increase of 14.45% to 25079 against 21912 in the previous year. The following table indicates the number of programmes/projects executed and participants trained.

	2011	-12	2010-11		2009-10	
Activity	No. of Programmes	No. of Participants	No. of Programmes	No. of Participants	No. of Programmes	No. of Participants
Skill Development Programmes under ATI	536	15390	411	11166	07	170
National Announced Programmes	31	2339	14	864	21	915
National Sponsored Programmes	60	2233	148	4616	92	3448
Seminars and Workshops	47	4705	71	4921	95	6779
International Announced Programmes	20	371	18	303	12	222
International Special Programmes	04	41	03	42	02	31
Research & Consultancy Projects	74		91		76	
Total	772	25079	756	21912	305	11565

#### Table 3: Physical performance indicators

2.6.2. There was a 60% decrease in the number of sponsored programmes during the year over 2010-11. The reasons for the decrease were that (a) Ministry of Food Processing Industries, Govt. of India had assigned only 25 programmes as against 44 in 2010—11, (b) Ministry of Heavy Industries & Public Enterprises had not assigned any programmes during the year compared to the 22 programmes conducted last year, (c) State Bank of India had assigned 8 programmes during last year and no similar programmes were requisitioned by them during the year, (d) four programmes only as against six last year sponsored by the Directorate General, Employment & Training, Ministry of Labour, Employment & Training, (e) one programme as against four conducted last year for the National Minister Development Corporation, (f) Office of the DC (MSME) allotted 7 programmes during the year for other different client organisations as against 45 programmes during the previous year.

2.6.3 The Institute could not conduct more seminars and workshops due to depletion of faculty strength on the one hand, and the involvement of available faculty time in the execution of ESDPs/EDPs/ToTs under Assistance to Training Institutions Scheme of the Ministry on the other.

2.6.4. During 2010-11 the projects relating to rendering technical services to SFURTI clusters (10 of KVIC and 12 of Coir Board) were completed. No further projects under this scheme were allotted during 2011-12.

2.6.5. In spite of shortfall in the programmes/projects, increase in the overall performance was very much noticeable as there was an increase of 2% from 756 programmes during 2010-11 to 772 during the year while there was an increase of 14% from 21,912 during 2010-11 to 25,079 participants during the year.

# 2.7. Financial Performance Indicators for last three years

2.7.1. The Institute achieved an all time record in income generation from various activities executed during the year 2011-12. The income generation had increased by 5.81% to ₹2,171.76 lakh against ₹2,052.49 lakh in the previous year. The break-up of the income is indicated in the following table:

(₹	in	lakh)

				``````````````````````````````````````
C No	Programmes/Projects	2011-12	2010-11	2009-10
S.No.	Income	₹	₹	₹
1.	Skill Development Programmes under ATI	1117.58	1008.65	15.72
2.	National Programmes	256.25	421.39	415.32
3.	Seminars and Workshops	37.53	17.57	39.62
4.	International Programmes	548.08	422.87	227.63
5.	Research & Consultancy	134.25	105.30	94.18
6.	Other miscellaneous income	74.39	76.71	50.25
Total income		2168.08	2052.49	842.72
Expenditure		1951.15	1848.44	880.15
	Surplus	216.93	204.05	-37.43

Table 4: Financial performance indicators

2.7.2. As against the income of  $\gtrless$  2,168.08 lakh for the year, the expenditure incurred was  $\gtrless$ 1,951.15 lakh. Thus the surplus income generated for the year was  $\gtrless$ 2,16.93 lakh compared to  $\gtrless$ 2,04.05 lakh for the previous year, 2010-11.



Graph 4: Income from activities

Sl. No	Activity	Income ₹	Expenditure ₹	Surplus ₹
1	Skill Development Programmes under ATI	1117.58	1088.30	29.28
2	National Programmes	256.25	202.72	53.53
3	Seminars & Workshops	37.53	19.26	18.27
4	International Programmes	548.08	485.14	62.94
5	Research & Consultancy	134.25	155.73	-21.48
6	Other miscellaneous income	74.39		74.39

# 2.7.3. The activity-wise net surplus income for the year is indicated as below: (₹ in lakh)

Table 5: Activity-wise income, expenditure and surplus

## 2.7.4. Services rendered to different Ministries and other clientele

- 1. Ministry of Micro, Small and Medium Enterprises
- 2. Ministry of External Affairs
- 3. Department of Economic Affairs, Ministry of Finance
- 4. Ministry of Food Processing Industries
- 5. Development Commissioner (MSME), Ministry of MSME
- 6. Development Commissioner (Handicrafts), Ministry of Textiles
- 7. Development Commissioner (Handlooms), Ministry of Textiles
- 8. Directorate General, Employment & Training, Ministry of Labour & Employment
- 9. Department of Science & Technology, Ministry of Science & Technology
- 10. Department of Public Enterprises, Ministry of Heavy Industry and Public Enterprises
- 11. Ministry of Development of North East Region
- 12. Khadi & Village Industries Commission, Ministry of MSME
- 13. Coir Board, Ministry of MSME
- 14. National Bank for Agriculture and Rural Development
- 15. National Backward Finance & Development Corporation
- 16. National Mineral Development Corporation
- 17. Department of Rural Development, Govt. of Andhra Pradesh
- 18. Employment Generation & Marketing Mission (EGMM), Govt. of Andhra Pradesh
- 19. Rashtriya Madhyamika Siksha Abhiyan (RMSA), Govt. of Andhra Pradesh
- 20. Maharashtra State Minorities Commission, Mumbai
- 21. Security Printings Minting Corporation of India Ltd., Ministry of Finance
- 22. State Bank of India
- 23. Andhra Bank
- 24. National Agricultural Bank for Agriculture and Rural Development (NABARD)
- 25. HDFC
- 26. Family Health International, Hyderabad

- 27. Nagarjuna Construction Company Ltd., Hyderabad
- 28. APMAS, Hyderabad
- 29. Aide et Action, Hyderabad
- 30. America India Foundation, New Delhi
- 31. Oriental Bank of Commerce
- 32. APITCO, Hyderabad
- 33. Krishi Vignan Kendras
- 34. District Industries Centres
- 35. Industries Departments of different States
- 36. National Fish Development Board
- 37. Geological Survey of India
- 38. Heritage Foods
- 39. Industries Department, Government of Kerala
- 40. William J. Clinton Foundation
- 41. Chatana Society, Hyderabad
- 42. Sri Ram Corporation
- 43. Krishi Vignan Kendras
- 44. Industries Department of Madhya Pradesh
- 45. Industries Department of Karnataka
- 46. Industries Department of West Bengal
- 47. Industries Department of Orissa
- 48. Industries Department of Maharashtra
- 49. Industries Department of Sikkim
- 50. Industries Department of Tamil Nadu

# CHAPTER-III

# SKILL DEVELOPMENT PROGRAMMES UNDER ASSISTANCE TO TRAINING INSTITUTIONS (ATI)

#### 3.0. SCHEME OF ASSISTANCE TO TRAINING INSTITUTIONS

3.1. The Ministry of Micro, Small and Medium Enterprises promotes the development of micro and small enterprises in the country with the objective of creating self-employment opportunities and upgrading the relevant skills of existing and potential entrepreneurs. In order to promote the establishment of new enterprises and emergence of new entrepreneurs, the Ministry has been implementing various schemes and programmes.

3.2. As part of such schemes, the Ministry had launched during last quarter of 2009-10 a new "Scheme of Assistance to Training Institutions" in order to ensure that young entrepreneurs are encouraged and suitably equipped to go into new ventures by imparting entrepreneurship and skill development training through three national level Entrepreneurship Development Institutes.

3.3. The National Institute for Micro, Small and Medium Enterprises as one of the three national level Entrepreneurship Development Institutes, has been playing a major role as APEX Institution of the Ministry, in implementation of this scheme.

3.4. The number of programmes conducted, participants trained and number of trainees who had achieved self-employment and wage employment during the first three years of implementation of the scheme are indicated in the following table.

Sl. No	Description	2011-12	2010-11	2009-10
1	Number of Programmes	536	411	07
2	Number of Trainees	15390	11166	170
3	Self-employment achieved and percentage	Post -training	3041	Training of Trainers Programmes.
4	Wage-employment achieved and percentage	follow up was in progress	(27.23%)	Hence, no wage/self- employment.

 Table 6: Skill Development Programmes and Participants

3.5. The Ministry had released financial assistance of ₹1111.22 lakh for conducting 276 programmes covering 8280 trainees by the Institute itself and for conducting 260 programmes covering 7080 trainees through Partner Institutions.



ni-msme, Hyderabad 16 3.6. The Partner Institutions of **ni-msme** in different States of the country who had conducted the allotted programmes are listed below.

Sl. No	Name of the Partner Institution	Address
1	Agnel Entrepreneurship Development Institute	Agbel Technical Education Complex Agnel Ashram, Verna, Goa
2	ASSIST	Ramnagar, Ongole, Prakasham, Andhra Pradesh
3	Association of Women Entrepreneurs of Karnataka (AWAKE)	B-76, KSSIDC Industrial Estate, Rajajinagar, Banglore Karnataka
4	Bhagavatula Charitable Trust (BCT)	Haripuram, Rambilli Visakhapatnam Andhra Pradesh
5	Boopathi Educational & Social Trust	67/1, Patel Road Virudhnagar, Andhra Pradesh
6	Centre for Entrepreneurship Development CED (TN)	No.54, Vasuvasapuri, 1st Street , Gnaolipuram Arasardi, Madurai, Tamil Nadu
7	Centre for Entrepreneurship Development (Hyd)	Survey no.342, ALEAP Industrial Estate, Near Pragathi Nagar, Opp. Road to JNTU, Kukatpally, Hyderabad-500072
8	Centre For Entrepreneurship Development Madhya Pradesh (CEDMAP)	16-A, Arera Hills, Bhopal, Madhya Pradesh
9	Centre For Entrepreneurship Development Of Karnataka (CEDOK)	Plot No. 1 (A&B), Belur Industrial Area, Belgaum Road, Dharwad, Karnataka
10	CIPET-IDA	Phase-II, Cherlapally, Hyderabad, Andhra Pradesh
11	Entrepreneurship Development Institute	Entrepreneurship Development Institute TI Building, Guindy, Chennai, Tamil Nadu
12	Gulbarga Industrial Estate Manufacturers Association (Regd)	Spl. Plot 15, Industrial Estate MSK Mill Road, Gulbarga, Karnataka
13	JSS Rural Development and Self Employment	Mariyala, Charmrajanagar Mysore, Karnataka
14	KITCO Ltd	P.B.No.1820, Ravipuram M.G.Road, Cochin, Kerala
15	Matha Educational Trust	5, 2nd East Main Road, Gandhi Nagar, Vellore, Tamil Nadu
16	Maharashtra Centre for Entrepreneurship Development	A-38, M.I.D.C, Near Railway Station, Post Box No.546 Aurangabad - 431005, Maharashtra

Sl. No	Name of the Partner Institution	Address
17	MITCON Consultancy Services Ltd	Kubera Chambers, 1st Floor, Shivaji Nagar, Pune, Maharashtra
18	Participatory Rural Development Initiatives Society (PRDIS)	#230, Shivanagar Hyderguda P.O, Beside Donald High School, Hyderabad, Andhra Pradesh
19	Periyar Technology Business Incubator (PERIYAR TBI)	Periyar Maniammai University Periyar Nagar, Vallam, Thanjavur, Tamil Nadu
20	Swami Ramananda Thirtha Institute Of Rural Technology	Jalalpur (V), Bhoodhan Pochampally, Nalgonda, Andhra Pradesh
21	Suraj Foundation	Plot No. P61, MIDC, Kupwad Sangli, Maharashtra
22	The Institute of Entrepreneurship Development	5/1358, T.A.M.S. Colony, Ellakkiampatti, Dharmapuri, Tamil Nadu
23	TIME Industrial and Entrepreneurship Development Institute	G-8,1155, Gajlata Arcade, Sykes Extension, Near Shahaji Law College, Kollhapur, Maharashtra
24	VIT University	Vellore Campus, Vellore, Tamil Nadu
25	Voluntary Association for People Service (VAPS)	39, Besant Road, Chokkikulam, Madurai - 625002 Tamil Nadu

#### 3.7. TV9 coverage on EDPs/ESDPs/ToTs organised by ni-msme

3.7.1. Telugu Channel TV9, through its reporter Ms. Sharada visited ni-msme and short a film on the infrastructure like class rooms, computer labs, library, etc., and interviewed faculty members and others. They have taken the video to enligten the student community in the area of education and the role of **ni-msme** in this regard including self and wage employment opportunities provided to the students and entrepreneurs. In this connection, Dr. G. P. Vallabh Reddy, Director (SED) had explained about the APEX programmes organised by the Institute in different trades. These programmes are sponsored by the Ministry of MSME, Govt. of India. He had also explained the selection process of the candidates, and highlighted how the programmes are different from the conventional programmes, adding the essence of skills which will enhance the overall efficiency of the students in the setting up of enterprises or get this good job opportunities.

3.7.2. Dr. C. Rani, Director (SEE) explained about the various schemes of the Ministries of Govt. of India specially encouraging and helping the unemployed youth by way of providing training through EDPs, ESDPs, and ToTs in different trades.

3.7.3. The Institute is organising these programmes without fee to encourage and impart skills to the unemployed youth to drive them towards self-employment or to find wage employment. **ni-msme** is also organising these programmes in association with partner institutions having the expertise in imparting skills. This scheme is sponsored by the Ministry of MSME. Prof. V. Vishwas Rao, Head, SENDOC & C-CIT explained about various programmes in the field of IT & ITES highlighting different trades in demand. After completion of the training programmes, the trainees can start their own ventures with low capital investment and can become freelancers. He briefly explained about the information services which help the enterprises and the budding entrepreneurs to enhance their knowledge for better implementation to develop their respective enterprises. The programme was telecast on 23 Jan 2012, and has helped in expanding the reach and increasing awareness about the institute.



# CHAPTER-IV

# **ACTIVITIES OF THE INSTITUTE**

#### 4.1. NATIONAL PROGRAMMES

4.1.1. During the year, 91 national programmes were conducted by the Institute. As many as 4,572 officers/ executives of different Ministries/Departments including educated youth had benefited from the programmes.

Sl. No	Description of Programme	No. of Progs.	No. of persons trained	Description of persons trained				
For I	For Ministries/Departments							
1.	Entrepreneurship Development Programmes in Food Processing (on behalf of Ministry of Food Processing Industries, Govt. of India)	25	757	Educated youth to motivate to become entrepreneurs in the States of: a)Tripura, (b) Assam, (c) Meghalaya, (d) Andhra Pradesh, (e) Tamilnadu, (f) Kerala, and (g) Karnataka				
2.	Refresher Course on MSME Promotion for officials of Office of DC (MSME)	02	39	Officials of Office of the DC (MSME)				
3.	Mid-Career Training Programme for officials of Office of DC (MSME)	02	45	Officials of Office of the DC (MSME)				
4.	Refresher Course on MSME Promotion for Mid-level Officers of Office of DC (MSME)	02	26	Officials of Office of the DC (MSME)				
5.	Training Programme on Udyami Mitras under RGUMY	01	25	Udyami Mitras				
6.	Induction Programme on MSME Promotion for Officer-Trainees of IES (on behalf of Ministry of Finance)	01	12	IES Officer-Trainees				
7.	SPMCIL Developing Skill & Talent in MSMEs	01	100	Employees of Govt. of India Mint, Hyderabad				
8.	Faculty Development Programmes in Entrepreneurship Dev. (on behalf of DS&T)	06	148	Faculty of different colleges in Tamilnadu, Kerala and Karnataka				
9.	Training Programme for Sales Personnel and Managers (on behalf of KVIC, Mumbai)	01	25	Sales personnel & managers of Departmental Sales Outlets of KVIC				
10.	Training Programme on Vigilance	01	45	Officials of KVIC				

Sl. No	Description of Programme	No. of Progs.	No. of persons trained	Description of persons trained
11.	Induction Programme for Executive Trainees	01	32	Executive Trainees of National Mineral Development Corporation (NMDC)
12.	Capacity Building Prog.(on behalf of DGE & T)	02	38	Principals & Senior Faculty Members of ITIs
13.	Programme on Cluster Development for APITCO, Govt. of Andhra Pradesh	01	22	Officials of APITCO, Government of Andhra Pradesh
14.	Training of Trainers for English Work Readiness & Computers for Deptt. of Rural Development, Govt. Of Andhra Pradesh	01	70	Executives of Rural Development Dept. of Govt. of Andhra Pradesh
15.	Programme for District Level Executives for Employment Generation & Marketing Mission (EGMM), Govt. of Andhra Pradesh	02	60	District Level Executives of Employment Generation & Marketing Mission, Govt. of Andhra Pradesh
16.	Engineering Consultants Induction Programme for Rural Development Dept., Govt. of A.P.	01	80	Engineering Consultants of Rural Development Dept., Govt. of A.P.
17.	Capacity Building Training Programme for Jobs Resource Persons for EGMM, Govt. of Andhra Pradesh	02	70	Jobs Resource Persons of Employment Generation & Marketing Mission, Govt. of Andhra Pradesh
18.	Induction Training on MSME Promotion for Govt. of Kerala	01	30	Industries Extension Officers of Government of Kerala
Total Ministries/Departments		53	1624	
Other programmes				
19.	29 programmes in different subjects	23	889	Officers/Executives of different organizations
20.	IT Programmes for educated youth for improvement of their skills	15	2059	
	Total	91	4572	

# 4.2. SEMINARS AND WORKSHOPS

4.2.1. Forty-seven seminars and workshops were conducted during the year as against 71 during 2010-11. The Delegates attended numbered 4,705 as against 4,921 in 2010-11.

4.2.2. National Workshops in Food Processing: Guided by the philosophy of entrepreneurship, encouraged by the Ministry of Food Processing Industries (MoFPI) of the Govt. of India, **ni-msme** has come to be dynamically involved with promotion of entrepreneurship in the food processing sector. Four national workshops in Food Processing at different places in the country, sponsored by Ministry of Food Processing Industries, were conducted. These workshops were attended by 745 delegates including practising as well as potential entrepreneurs, representatives of industry associations, officials of the Industries Departments, scientists from food technology institutions, faculty of the Agriculture University, officials of the Commodity Boards, bank officers, representatives of NGOs, and students from the Food Craft Institutes, etc.

4.2.2.1. The workshops were designed with four technical sessions on the following themes: Current Status and Business Opportunities for Food Processing Sector; Effective Implementation of Government Policies and Programmes; and Action Plan for the Growth of Food Processing Sector.

4.2.2.2. Exhibitions of processed foods were organised to coincide with the workshops. Successful entrepreneurs, beneficiaries and food technology institutions/organisations had displayed their products in these exhibitions.

4.2.3. A 'Business Meet-cum-Exposure visit for Kenya delegates was undertaken during September 22-24, 2011. Eleven delegates attended this event.

4.2.4. Workshop on IPR and Management of IPRs on the eve of World IPR Day Celebrations for the benefit of enterprises was conducted on 20 April 11 at **ni-msme**. The workshop was sponsored by NABARD, SBH, Andhra Bank and Shri Ram Corporation. Mr. Uday Kumar, IAS, Secretary, Govt. of India, Ministry of MSME inaugurated the event. The objective of the workshop was to examine the current IPR scenario in the country to chalk out strategies to meet challenges thrown up by different sectors with special reference to MSMEs. The workshop served as a forum for owner-managers of the enterprises of MSME clusters, officers of



industries, scientific research institutions, banks, laboratories, hospitals; and professionals like scientists, engineers, doctors, researchers, corporate/multinational executives, technologists, consultants and facilitators of IPR in India. The workshop had case study presentations on IPR adopted enterprises. 75 delegates representing Govt. officers, bankers, MSME entrepreneurs, NGOs, professors, scientists and doctors had attended the workshop.

#### 4.3. INTERNATIONAL PROGRAMMES

4.3.1. As per the fellowships approved under ITEC/SCAAP and TCS of Colombo Plan to the executives of developing countries by the Ministry of External Affairs and Ministry of Food Processing Industries, Government of India, 24 programmes in five phases were conducted during the year, in which 412 executives had participated.

4.3.2. The first phase of five programmes of 12 weeks was from 8<sup>th</sup> August, 2011 and concluded on 28<sup>th</sup> October, 2011. The programmes were: (1) Communication Skills in English and Promotion of Micro, Small and Medium Enterprises (EPMSME), (2) Communication Skills in English and Promotion of Food Processing Enterprises for Women (EPFPW), (3) Communication Skills in English and Information Systems & Services for SMEs (EISSMEs), (4) Communication Skills in English and Information and Communications Technology for Business Promotion of SMEs





(EIBPSMEs), and (5) Communication Skills in English and Capacity Building for Providing Alternative Livelihood Opportunities for the Poor (ECBALO).

4.3.3. The second phase, was comprised of three programmes of 8 weeks duration each. They were conducted (from 5 September, 2011 to 28 October, 2011). The three programmes were: (1) Tourism and Hospitality Management (THM), (2) Innovative Strategies for SME Development (ISSD), and (3) Enterprise Development through Micro Finance (EDMF).

4.3.4. The third phase consisting of six programmes of 8 weeks duration each, was conducted from 14 November, 2011 to 06 January, 2012. The programmes were: (1) Empowerment of Women through Enterprises (EWE), (2) Intellectual Property Rights (IPRs) and Implications for SMEs (IPRIS), (3) Training Methods and Skills for Managers (TMSM), (4) SME Financing: Approaches and Strategies (SMEFAS), (5) Total Quality Management & ISO 9001:2008, 14001:2004, BS 7799 & Six Sigma (TQM), and (6) Planning and Promotion of Agro and Food Enterprises (PAFE). A special programme under TCS of Colombo Plan, i.e., Regional Perspective of Developing and Developed Countries Cooperation for SMEs was also conducted during 14 November, 2011 and 6 January, 2012.

4.3.5. Six programmes were inaugurated in the fourth phase by the Hon'ble Union Minister of MSME, Govt. of India, Mr. Virbhadra Singh on 23 January, 2012. The programmes were: (1) Promotion of Micro Enterprises (POME), (2) Micro Credit for Promotion of Sustainable SHG Livelihood (MPSL), (3) Tourism and Hospitality Management (THM), (4) Training of Trainers in Entrepreneurship and Skill Development (ToT-ESD), (5) Promotion of Financial Markets (PFM), and (6) Management Consultancy Services for SMEs (MCSS). These programmes were of 8 weeks duration (23 January to 16 March, 2012).

4.3.5.1. While the Hon'ble Minister was the Chief Guest, Mr. R.K. Mathur, IAS, Secretary to the Govt. of India, Ministry of MSME was the Guest of Honour of the event. Mr. B.N. Nanda, IES, Economic Adviser, Ministry of MSME, Govt. of India; Mr. V.B. Gangurde, Joint Chief Executive Officer, KVIC; Dr. Dinesh Awasthi, Director, EDII; Mr S. V.G. Nandagopal, Chief General Manager, SIDBI and other dignitaries had also graced the function.

4.3.5.2. Apart from the delegates of the international programmes, the entire family of **ni-msme**, and the participants of the national programmes in progress, viz. Induction Training on MSME Promotion for Industries Extension Officers, sponsored by the Directorate of Industries & Commerce, Government of Kerala (21Nov 2011- 10 Feb 2012); Refresher Course on MSME Promotion for Mid-Level Officers of the DC (MSME), sponsored by the office of the Development Commissioner (MSME), Govt. of India (16-27 Jan 2012); ESDPs (under the Scheme of Assistance to Training Institutions), sponsored by the Ministry of MSME, Govt. of India were also present at the inaugural function.

4.3.5.3. The Hon'ble Union Minister had initiated his address on a note of felicitation. He congratulated the faculty and staff of the Institute in its Golden Jubilee year, for their dedicated efforts through the decades, which have brought esteem and recognition to the Institute. Through this approach they have also been contributing to the development of the country. Since the Independence in 1947, India has made a long journey of progress in health and living conditions, literacy and education, science and technology, among others. With about 2.6 crore enterprises in the country, employing nearly 6 crore people, India's MSME sector is the major contributor to the economy in terms of production, employment, and exports, as well as in terms of number of units. More importantly, this sector is labour intensive and requires only small capital. Thus the sector has the potential to bridge the rural-urban disparity on the one hand and alleviate poverty through wider dispersal of its activities on the other. The sector envelops enterprises that range from the most traditional to the highly modern.

4.3.5.4. In view of the multiple merits of the sector, the Union Government has declared it as the priority sector for financing, and is sparing no effort for the growth of the sector. Among the many promotional measures are: the setting up of 100 tool-rooms all over the country, as against the present 10; and the obligatory 20% procurement for all government requirements from MSME products and services, of which Scheduled Castes/ Scheduled Tribes owned units will be given preference. The Minister concluded his address by greeting the participants and guests.

4.3.5.5. Preceding the Hon'ble Union Minister's address, Mr. Mathur had stated that training interventions of this kind were an opportunity for mutual learning through experience sharing. He had praised the Institute employees for being a catalyst for entrepreneurship development in the country over the past half-century, and observed that it imparts that delicate Indian touch to its programmes by a judicious combination of the latest global practices with Indian innovations, thus justifying the message projected by its logo of the Buddha's *jnana mudra*. Taking into account the potential of the MSME sector for geographical spread and adoption by different segments of society, promotion of the sector in terms of growth in production and services was an absolute necessity to achieve the economic development of the country.

4.3.5.6. He called on the participants to use the knowledge gained during the training here for improving the conditions of their back-home situation. He had advised them to give feedback on their experiences in the process for improvement.

4.3.6. **ni-msme** had organised four special international programmes during February, 2012 and March, 2012. The two programmes were: (1) Entrepreneurship Development in Food Processing Sector for the Executives of Africa Region (27 February – 10 March 2012), and (2) ToT on Entrepreneurship Development in Food Processing Sector for the Executives of Africa Region (12 – 30 March 2012), sponsored by the Ministry of External Affairs (MEA), Govt. of India, under India-Africa Forum Summit (IAFS: 2011-12) and implemented by the Ministry of Food Processing Industries, and (2) Training of Trainers on Entrepreneurship Development for Women Trainers – Motivators (27 February – 16 March 2012), sponsored by the MEA, GoI, under TCS Colombo Plan. Regional Perspective of Developing and Developed Countries Cooperation for SMEs Competitiveness Marketing and Partnership (14 - 25 November 2011), Sponsored by The Ministry of External Affairs, Government of India under Technical Cooperation Scheme of Colombo Plan (TCS Co Plan).

# 4.4. RESEARCH AND CONSULTANCY PROJECTS

#### 4.4.1. Evaluation Study of on-going Schemes of NBCFDC in Kerala and Karnataka States

4.4.1.1. National Backward Classes Financial Development Corporation (NBCFDC) is a Govt. of India undertaking under the Ministry of Social Justice and Empowerment. It promotes economic and developmental activities for the benefit of Backward Classes and to assist the poorer sections of these classes in skill development and self-employment ventures. NBCFDC provides financial assistance through State Canalizing Agencies (SCAs) nominated by the State Governments/UTs. NBCFDC also provides micro financing through SCAs/ Self-Help Groups (SHGs).

4.4.1.2. In order to carry out the evaluation and identify the impact of the schemes, the NBCFDC awarded the projects for evaluating the schemes and make suitable and appropriate recommendations on the impact of the schemes.



4.4.2. Kerala Backward Classes Development Corporation, Thiruvananthapuram

4.4.2.1. Pursuant to the agreed terms and conditions of the evaluation study, five districts in Kerala (Thiruvananthapuram, Kollam, Thrissur, Malappuram, and Kannur) were selected for the study of the impact of the schemes, viz. Micro Finance Scheme, New Swarnima for Women Scheme and Direct Term Loan Scheme, administered by the Kerala Backward Castes Development Corporation (KBCDC). The time executing the study visited 105 villages in 32 blocks in the 5 districts, duly covering and interacting with occupational groups such as Auto-rickshaw drivers, Dairy and Cattle/Poultry Farm maintainers, Tailors, Catering/Snack centre owners, Small Hotel keepers, Beauty parlours, Handloom/Powerloom weavers, Vegetable vendors, Petty shop keepers, Provision Store owners, and Textile shop keepers.

4.4.2.2. The recommendations made to NBCFDC were:

- Selection of activities should largely be based on ground realities, i.e., need/demand based with proper counselling, giving weightage to their experience, and knowledge in their preferred activity for start-up.
- . More publicity is to be given to schemes through media coverage to reach all the members of the backward classes.
- There was a need for training to upgrade the skills and motivate the beneficiaries in business management. Hence short term/certificate courses for willing members in different trades may be offered along with entrepreneurial development programmes before sanctioning the loans.
- It was suggested provide periodical training in their respective trades to the beneficiaries of on-going projects to excel in their trade.

- 22.77 % of beneficiaries did not engage in their project activity and utilized the loan as a mere low interest debt. In order to arrest such a tendency and protect the interests of the scheme it was suggested to formulate Clear-cut guidelines for grounding of units besides considering imposing penalties, strict actions against those beneficiaries, who were not running the activity, and plan to periodical inspection/checks at regular intervals.
- More women be encouraged to take up economic activities. This will help to bring about a total change in the family atmosphere as women were more potential to demonstrate greater responsiveness, commitment, savings and managing families, thus, changing the face of the community itself.
- · To consider granting additional loans wherever necessary.
- To consider granting loans for further business development, on the basis of ground realities and demand-based to those beneficiaries, who settled their earlier loans.
- To consider avoiding granting inadequate loans.
- To implement the schemes in phased manner.
- While fixing targets, backwardness of the community should be taken as criteria rather than the population to promote more beneficiaries to minimize the regional disparities. More methods be adopted to bring out more beneficiaries in the areas like Malappuram District through awareness camps, seminars/ workshops to educate beneficiaries to be entrepreneur to take part in economic development.
- Constant monitoring is the key factor for success of any scheme. Thus adequate staff at field level be made available and make responsible to regularly monitor the activities of the beneficiaries.
- Training be imparted to the officials to improve their knowledge and upgrade skills for effective implementation of the schemes. Officers responsible for successful implementation of the schemes be given chance to visit and study similar schemes / activities in other parts of the country to exchange ideas, knowledge, etc.
- The new Green Card Incentive system announced by BCDC to the beneficiaries for making prompt repayment in time was mostly welcomed. The same be extended in the form of sanction of subsequent loan for Green Card holders, for expanding their activity of the beneficiaries.

4.4.2.3. Achievements in terms of assets creation & crossing below poverty line.

- Beneficiaries created assets at 60.67% of loan amount, giving assurance that their project activities would continue and they shall become successful entrepreneurs.
- The beneficiaries crossed Below Poverty Line (BPL) were 61.19%.

## 4.4.2. MATSYAFED Corporation, Thiruvananthapuram

4.4.3.1. Five districts of Kerala (Kollam, Alapuzha, Ernakulam, Kozhikode, and Kasargode) were taken up for the study The study team visited 95 Villages in 28 blocks in the 5 Districts duly covering occupational groups of Fishermen Community engaged in traditional and non traditional trade activities, such as Fishing, Fish vending, Dry Fish, & Auto-rickshaw, Bakery, Beauty Parlor, Tailoring, Catering/Snack Centre, Vegetable vending, Petty shops, Provision Stores, etc.

4.4.3.2. Total 500 Units/households were covered and collected data from primary sources.

#### 4.4.3.3. Recommendations made to NBCFDC & the MATSYAFED were:

- Selection of activities should largely be based on ground realities i.e. need-based demand with proper counseling giving weight-age to their experience, knowledge in their preferred activity to start.
- . Need to impart training to upgrade skills and motivate beneficiaries in business management. To consider planning Short Term/ Certificate Courses for willing members in different trades along with Entrepreneurial Development Programme before granting loans.
- Periodical Training in their respective trades be provided to the beneficiaries of ongoing projects to excel in their trade.
- 4.20% of beneficiaries have not engaged in their project activity and utilized the loan as a mere low interested debt. To obviate such a tendency in the minds of beneficiaries' strict guidelines for grounding of units be evolved and followed vigorously. Penalties and stringent action be imposed on the beneficiaries who were not running the activity after obtaining the loan besides undertaking surprise checks at regular intervals.
- More women be encouraged to take up economic activities to bring about a total change in the family atmosphere as women have a higher potential to demonstrate greater responsiveness, commitment, savings and managing families and thus changing the face of the community itself.
- The MATSYAFED to examine and sanction additional loans wherever necessary.
- To encourage subsequent loans considering business development based on ground realities and demanded from the beneficiaries.
- Beneficiaries under fishing venture were to invest a huge amount to procure Fishing Craft and they
  were often faced with heavy losses with their fishing nets. During the non-season period of around 3
  months, they had to struggle in paying due installments and penal interest resulting in failure in repayment.
  Some remedial measures need to be planned to obviate such problems by designing flexible repayment
  schedule besides considering subsidy on Fishing Nets, etc.
- To discontinue granting of inadequate loans and effective assessment of required of amount need to be taken up.
- · Implementation of the schemes be planned in phased manner.
- While fixing targets, backwardness of the community should be taken as criteria rather than the population to promote more beneficiaries to minimize the regional disparities. More methods be adopted to bring out more beneficiaries through awareness camps, Seminars/Workshops to educate them to become entrepreneur to take part in economic development.
- Constant monitoring is the key factor for success of any scheme. Thus adequate staff at Cluster level be made available and made responsible monitoring the activities of the beneficiaries at regular intervals.

- Training be imparted to the officials to improve their knowledge and upgrade skills for effective implementation of the schemes they be deputed to visit and study similar schemes/activities in other parts of the country to exchange ideas, knowledge, etc.
- Incentive system be announced to the beneficiaries for making prompt repayment in time and extended in the form of sanction of second loan for expanding the activity on ground realities as required by the beneficiaries.

4.4.3.4. Achievements in terms of assets creation & crossing below poverty line:

- Beneficiaries created Assets at 133.98% of Loan amount, giving assurance that their project activities continue and they become successful entrepreneurs.
- Beneficiaries of BC community crossed Below Poverty Line (BPL) were 61%.

#### 4.4.4. Evaluation of ongoing schemes of NBCFDC in Karnataka State

4.4.4.1. A laudable initiative taken by the Union government in the recent past for securing social justice for the lowly and downtrodden people belonging to a cross section of Government of India/State Government/ Union Territory notified Backward Classes inhabitating the countryside as well as the urban centers was one relating to provision of loans at concessional rates of interest to facilitate their being able to ground self-employment units/seek wage-employment ventures as individuals or groups of individuals (NGOs/SHGs) to earn their daily bread. For this purpose, the National Backward Classes Finance and Development Corporation (NBCFDC), New Delhi, an Undertaking of the Ministry of Social Justice and Empowerment, Government of India had formulated schemes such as Term Loan Scheme, Margin Money Loan Scheme, Micro Finance Scheme, New Swarnima for Women Scheme, Mahila Samriddhi Yojana Scheme, Swyam Saksham Scheme for professionals, New Aakanksha Scheme for granting education loans etc. implemented by the State Canalizing Agencies.

4.4.4.2. In order to study the impact and make suitable recommendations for improvement in implementation of the schemes executed through D.Devraj Urs Backward Classes Development Corporation in the state of Karnataka during the fiscal years 2007-08 thro 2009-10, **ni-msme** undertaken evaluation study. The team had covered four select districts of Karnataka and elicited the information from 500 beneficiaries.

4.4.4.3. Outcome of the study undertaken in the revenue districts of Bangalore Urban, Bangalore Rural, Ramnagara and Mangalore was that the NBCFDC-funded schemes came in handy for the hapless lot – notably a major chunk of the beneficiaries happening to be less literate, middle-aged women – to set up their own units, which over a period, not only picked up and were being run sustainable, devoted most to traditional occupations and services sector. In the process, apart from the beneficiaries being able to eke out their livelihood pursuing their chosen ventures they also could increase productivity and business turnover profitably resulting in much savings and many a beneficiaries being able to raise edifices (be they mud-and-thatch huts or tiny tenements) to have a shade over their heads apart from providing schooling and better quality of life to their families - a thing that was in line with the New Millennium Goals.

4.4.4. Nonetheless, there appear to exist some loose ends and it appears to be imperative to set things right .And , these relate to aspects such as )the SCA taking needed initiatives immediately for (a) engaging regular staff borne on the Corporations pay roll in all its 30 District Offices (b) to handle matters relating to implementation of state / national backward classes welfare schemes only and not those of the Minorities corporation also (c) building up proper Monitoring and Follow-up mechanisms (d) establish required infrastructure/Recovery Cell in each of its District Office to ensure less default cases emerging (e) having the loan amount sanctions hiked to an extent of double to what is obtaining during the study period in respect of each scheme so that the entrepreneurs would be in a position to have access to required working capital for competitively working alongside others in the marketplace , particularly because of existence of a sort of dogeat-dog kind of market competition now-a-days.

4.4.4.5. All said and done, the fact remains that Karnataka is one state in south India that has clusters of lowly and down-trodden backward class communities inhabitating not only the countryside villages and hamlets but also in so-called camps that operate like communes Hence the need for the NBCFDC to try and find ways of lending a better helping hand to these disadvantaged segments of the Karnataka society through sanction generously, of more funds year in and year out – as the state government do.

#### 4.4.5. Evaluation and Certification of SETWIN and Bloomsoft Pvt. Ltd. trained candidates

4.4.5.1. Society for Employment Promotion and Training in Twin Cities (SETWIN) and Bloomsoft Pvt. Ltd., Hyderabad have been conducting placement linked skill development training programmes in different technical trades for the benefit of unemployed youth and also candidates who were looking for better job opportunities. All these training programmes were supported by Government of Andhra Pradesh through Rajiv Yuva Kiranalu Scheme to provide 15 lakh jobs by 2014 with the support of seven government departments of Andhra Pradesh. MEPMA is one among them to implement the scheme in urban slums. The training programmes are basically to convert school / college dropouts, unskilled and unemployed youth into productive workforce by building their skills thereby promoting inclusive growth.

4.4.5.2. **ni-msme** being the national institute of repute having experience in entrepreneurship promotion and development selected by SETWIN and Bloomsoft Pvt. Ltd. for evaluation and certification of their trainees. SETWIN through its 22 own training centers and 94 franchisees and Bloomsoft Pvt Ltd., its eight partner institutions have been conducting skill development trainings across the state of Andhra Pradesh. Execution of this project was got postponed to April, 2012 due to certain administrative reasons encountered.

# 4.4.6. Arts and Crafts Workshop (26 – 28 Jan 2012) was conducted by the Resource Centre for Traditional Paintings in Handicrafts (RCTP)

4.4.6.1 Rajiv Vidhya Mission under Sarva Siksha Abhiyaan had organised a 3-day workshop on Arts and Crafts for the students of Residential Special Training Schools run by the NGO's of Hyderabad and Ranga Reddy districts during 26 - 28 Jan 2012 at State Art Gallery, Madhapur, Hyderabad. RCTP of **ni-msme** used this event as a platform to introduce traditional paintings and their characteristics to the students who have participated in the workshop.

4.4.6.2. The Arts and Crafts workshop was to explore the creativity and displays in this stadium. The programme was inaugurated by Mr. Vatti Vasanth Kumar, Hon'ble Minister for Tourism and Culture; GoA P. Presidential address by Dr. Sailajanath, Hon'ble Minister, Primary Education; GoAP and Mrs. Chandana Kahn, Principal Secretary, Primary Education and Tourism Department, GoAP had delivered the keynote address.



4.4.6.3. Among the 300 students, who were given training in performing arts such as dance, music and puppetry besides the clay craft, paper sculpture, painting, collage work, etc., 30 students had been trained with the tips for painting the traditional paintings in the styles of Scroll Painting, Gond Painting, Warli Painting of Maharashtra besides Batik.



**ni-msme**, Hyderabad 30

# CHAPTER – V

# **USE OF OFFICIAL LANGUAGE**

5.1. A Committee "Official Language Implementation Committee" was constituted for implementing use of Hindi in day-to-day official work. The first meeting of the Committee was held on 24<sup>th</sup> November, 2011. The issues relating to the implementation of official language were discussed and decisions were taken.

5.2. Under **Hindi Teaching Scheme** five employees of **ni-msme** were nominated in the month of Jun. 2011 to May, 2012 through for correspondence course commenced from June, 2011. The programme was scheduled to complete in May, 2012.

5.3. On 14 September, 2011 Hindi Day celebrations were observed during 13 – 16 September, 2011. Workshops and competitions for writing in Hindi were held. 14 employees took part in various Hindi competitions.

5.4. Under Hindi Teaching Scheme the Hindi Classes for Prabodh, Praveen and Pragya were commenced from 20<sup>th</sup> January, 2012. The Asst. Director Hindi Teaching Scheme, Government of India and Hindi Pradhyapak, Shri Ram Niwas from Hindi Teaching Scheme were extended their services. 25 employees on alternate days for 5 months were taking advantage of these classes.

5.5. On 17 February, 2012 Hindi Workshop on Policies & Rules of Official Language Act was conducted by Shri Ram Niwas, Hindi Pradhyapak of Hindi Teaching Scheme, Hyderabad for the benefit of employees of **ni-msme**.

# CHAPTER-VI

# **VIGILANCE ACTIVITIES**

6.1. Dr. C. Rani, Director i/c., School of Entrepreneurship and Extension was the part-time Chief Vigilance Officer of the Institute. She had attended to all the vigilance related activities.

6.2. In compliance with the orders of Central Vigilance Commissioner, GoI, New Delhi **ni-msme** observed Vigilance Awareness Week from 31 October, 2011 to 05 November, 2011 to convey a message that corruption is anti-national and anti-economic for development. All the employees who assembled opposite to the new training building at 11:00 am on 31 Oct 2011 and took a pledge to observe integrity and transparency to work for eradication of corruption, growth and reputation of the organisation in all spheres of activities. Prof. P. Udaya Shanker, Director General I/c administered the pledge in English and Hindi. Dr. G.P. Vallabh Reddy, Chief Administrative Officer coordinated the event.



## CHAPTER – VII CITIZENS' CHARTER AND RIGHT TO INFORMATION (RTI) ACT

#### 7.1. CITIZENS' CHARTER OF THE INSTITUTE

7.1.1. In the Result Framework Document (RFD), Sevottam Compliant Citizens' Charter, as well as Sevittam Compliant Grievance Redress Mechanism have been mandatory. Accordingly, Citizens' Charter for the Institute has been adopted and the same can be viewed at the Institute's website.

7.1.2. The aim of the Institute is to offer and conduct training programmes/seminars and works for national and international executives, employees of all the MSME services providers; to undertake and execute research and consultancy projects for the development and promotion of enterprises; offering skill based training programmes in Information Technology to the educated youth for upgrading their skills; and to provide information relating to MSME to the citizens/clients.

#### 7.1.3. **VISION**

A vibrant and Entrepreneurial Society.

#### 7.1.4. **MISSION**

To facilitate the growth of entrepreneurship culture for development of MSMEs.

#### 7.1.5. COMMITMENT

The Institute is committed to provide efficient assistance with transparency and courtesy to the citizens as well as to MSMEs.

The Institute maintains confidentialities of personal and business information disclosed to it by the stakeholders in conducting programmes/projects and review of policies.

#### 7.1.6. GUIDANCE AND HELP

The information and facilitation counters are set up on three different counters of the Institute which are located, one in the ground floor of SENDOC building, second in the ground floor of New Training building and the third one in the ground floor of 'F' Block of the Guest Rooms of **ni-msme**.

Annual Reports and other publications, like, SME Policy, SME Technology, SEDME and monthly news bulletins are issued to provide information on the services of the Institute with clear transparency.

#### 7.1.7. COMPLAINTS

Any complaints can be lodged at the Grievance Cell and information can be sought from the facilitation Counters. The addresses are indicated below:

Grievance Cell

Chief Administrative Officer **Ni-msme**, Yousufguda Hyderabad 500 045 Tel.No.040-23608544/Extn. 203 Fax No.040-23608547 Website: <u>www.nimsme.org</u>

Information and Facilitation Counters

- 1. Ground floor of SENDOC building, **ni-msme** Tel.No.040-23608544/Extn.235
- 2. Ground floor of New Training building, **ni-msme** Tel.No.040-23608544/Extn.217/260
- 3. Ground floor of 'F' Block of Guest Rooms, **ni-msme** Tel. No.040-23608544/Extn.270/280

#### 7.2. RIGHT TO INFORMATION (RTI) ACT

7.2.1. For information under the RTI Act, 205, citizens may approach the Public Information Officer (RTI) located in New Training Building (Ground Floor: Registrar's Office), **ni-msme**, Yousufguda, Hyderabad 500 045 on any working day. During the year 2011-12, 16 applications were received by the Institute, out of which 14 applications were accepted/replied.

Address of Public Information Officer

Assistant Registrar RO's Office **ni-msme** Yousufguda Hyderabad 500 045 Tel.No.040-23608544/Extn.270/280 Fax No.040-23608547

# **ANNEXURES**

## NATIONAL PROGRAMMES

			DURA	TION	
	NAME OF PROGRAMME	NAME OF PROGRAMME VENUE		FROM	TRAINESS
	DC(MSME), M/o. MSME				
1	Refresher Course on MSME Promotion for officials of DC(MSME)		06.06.11	17.06.11	16
2	Mid Career Training Programme for officials of DC(MSME)		06.06.11	17.06.11	21
3	Refresher Course on MSME Promotion for officials of DC(MSME)		27.06.11	08.07.11	23
4	Mid Career Training Programme for officials of DC(MSME)		27.06.11	08.07.11	24
5	Refresher Course on MSME Promotion for		16.01.12	27.01.12	12
6	Refresher Course on MSME Promotion for		06.02.12	17.02.12	14
	TOTAL DC (MSME)				110
	M/o. MSME				
7	Prog on Udyami Mitras under RGUMY (MSME)MINISTRY OF FINANCE-DEA	ni-msme	19.04.11	21.04.11	25
8	Induction Programme on MSME Promotion for Officer-Trainees of IES, MINISTRY OF FINANCE		16.08.11	26.08.11	12
9	SPMCIL Developing Skill & Talent of MSME Employees of GoI Mint		01.11.11	02.11.11	100
	TOTAL M/0. FINANCE				112
	DEPTT. OF SCIENCE & TECHNO	DLOGY			
10	FDP at Madurai (DST)	Madurai	05.04.11	18.04.11	24
11	FDP at Karaikudi (DST)	Karaikudi	05.04.11	19.04.11	25
12	FDP at Madurai (DST)	Madurai	18.04.11	30.04.11	20
13	FDP at Cochin (DST)	Cochin	14.11.11	26.11.11	29
14	FDP at Bangalore (DST)	Bangalore	19.03.12	30.03.12	25
15	FDP at Bangalore (DST)	Bangalore	19.03.12	30.03.12	25
	TOTAL DST				148

		XENUE	DURA	TION	
	NAME OF PROGRAMME	VENUE	ТО	FROM	TRAINESS
MINISTRY OF FOOD PROCESSING INDUSTRIES					
16	EDP in Food Processing (M/o.FPI)-Tripura	Agarthala	18.04.11	28.05.11	31
17	EDP in Food Processing (M/o.FPI)-Tripura	Baldakhal	11.04.11	21.05.11	30
18	EDP in Food Processing (M/o.FPI)-Tripura	Ambassa	25.04.11	04.06.11	24
19	EDP in Food Processing (M/o.FPI)-Tripura	Dharmanag- ar	25.04.11	04.06.11	35
20	EDP in Food Processing (M/o.FPI)-Tripura	Khailashahar	25.04.11	04.06.11	31
21	EDP in Food Processing (M/o.FPI)-Assam	Guwahati	16.05.11	26.06.11	26
22	EDP in Food Processing (M/o.FPI)-Assam	Bongaigaon	16.05.11	25.06.11	31
23	EDP in Food Processing (M/o.FPI)-Assam	Tejpur	16.05.11	25.06.11	34
24	EDP in Food Processing (M/o.FPI)- Meghalaya	Nongstoin	16.05.11	25.06.11	33
25	EDP in Food Processing (AP-1)	Kakinada	29.10.11	10.12.11	30
26	EDP in Food Processing (AP-2)	Chittoor	14.11.11	24.12.11	30
27	EDP in Food Processing (AP-3)	M'nagar	21.11.11	31.12.11	30
28	EDP in Food Processing (AP-4)	Nellore	15.02.11	28.03.12	30
29	EDP in Food Processing (AP-5)	Khammam	21.02.12	31.03.12	30
30	EDP in Food Processing in Tamilnadu	Namakkal	30.01.12	10.03.12	30
31	EDP in Food Processing in Tamilnadu	Salem	06.02.12	17.03.12	30
32	EDP in Food Processing in Tamilnadu	Periyar	15.02.12	28.03.12	30
33	EDP in Food Processing in Tamilnadu	Tiruchirapal- ly	16.02.12	29.03.12	30
34	EDP in Food Processing in Tamilnadu	Coimbatore	16.02.12	29.03.12	30
35	EDP in Food Processing in Kerala	Palakkad	15.02.12	28.03.12	30
36	EDP in Food Processing in Kerala	Malappuram	21.02.12	31.03.12	30
37	EDP in Food Processing in Kerala	Wynad	22.02.12	28.03.12	30
38	EDP in Food Processing in Kerala	Trissur	21.02.12	31.03.12	32
39	EDP in Food Processing in Karnataka	Chikbalapur	07.02.12	17.03.12	30
40	EDP in Food Processing in Karnataka	Gulbarga	13.02.12	24.03.12	30
	TOTAL M/0.FPI				757

	NAME OF PROGRAMME		DURA	TION	
			ТО	FROM	TRAINESS
	KVIC, M/o. MSME				
41	Training for the Sales Personnel & Managers of Deptl.Sales Outlets of KVIC		25.07.11	29.07.11	25
42	Programme on Vigilance for the Officers of KVIC		16.11.11	17.11.11	45
	TOTAL KVIC				70
	NMDC				
43	Induction prog for Executive Trainees of NMDC, DGE&T, M/o.LABOUR & EMPLOYMENT		27.07.11	02.08.11	32
44	Capacity Building Programme for Principals & senior faculty members of ITI (DGET)		12.09.11	17.09.11	21
45	Capacity Building Programme for Principals & senior faculty members of ITI (DGET)		26.09.11	01.10.11	17
	TOTAL DGE&T				38
	GOVT. OF ANDHRA PRADESH				
46	Pro.on Cluster Development for APITCO		04.07.11	06.07.11	22
47	ToT for English Work Readiness & Computers for Deptt.of Rural Dev., Govt. of A.P.		21.06.11	24.06.11	70
48	Prog.for District Level Executives of Employment Generation & Marketing Mission (EGMM), Govt. of A.P.		15.12.11	17.12.11	30
49	Prog.for District Level Executives of Employment Generation & Marketing Mission (EGMM), Govt. of A.P.		19.12.11	21.12.11	30
50	Engineering Consultants Induction Programme (Rural Dev.Deptt., A.P.)		29.02.12	05.03.12	80
51	Capacity Building Training Programme for Jobs Resource Persons for EGMM, Rural Dev. Deptt., Govt. of A.P.		26.03.12	28.03.12	35
52	Capacity Building Training Programme for Jobs Resource Persons for EGMM, Rural Dev. Deptt., Govt. of A.P.		26.03.12	28.03.12	35
	TOTAL GOVT. OF A.P.				302

		VENUE	DURA		
	NAME OF PROGRAMME		ТО	FROM	TRAINESS
	INDUSTRIES, GOVT. OF KERALA				
53	Induction Training on MSME Promotion for IEOs of Govt. of Kerala		21.11.11	10.02.12	30
	TOTAL MINISTRIES/DEPARTMENTS				1624
	OTHER PROGRAMMES				
54	Soft & Hard Interventions in MSME Clusters		08.08.11	10.08.11	6
55	Project Appraisal		22.08.11	26.08.11	10
56	Finance for Non-Finance Executives		07.11.11	11.11.11	8
57	Promotion of Micro Enterprises		14.11.11	18.11.11	8
58	Development of Agro Enterprises in Rural Areas		28.11.11	02.12.11	6
59	ToT in Entrepreneurship Dev. For Project Coordinators of Krishi Vignan Kendras (KVK)		19.12.11	23.12.11	1
60	Revitalisation of DICs		30.01.12	03.02.12	13
61	Training in Traditional Paintings of Handicrafts				6
62	Designers Training Programme	Barabanki			30
63	Designers Training Programme	Barabanki			30
64	Refresher Course for Electrical & Mechanical Engineers of NCC Ltd.		24.06.11	25.06.11	25
65	Orientation Prog.for Graduate/Diploma Engineers of NCC Ltd.		05.07.11	08.07.11	120
66	Orientation Prog.for Graduate/Diploma Engineers of NCC Ltd.		06.07.11		120
67	Orientation Prog.for Graduate/Diploma Engineers of NCC Ltd.		07.07.11		80
68	Orientation Prog.for Graduate/Diploma Engineers of NCC Ltd.		08.07.11		80
69	IT Program for William J Clinton Foundation		25.08.11	26.08.11	65
70	Roving programme by Faculty of STC, Oriental Bank of Commerce, Hyderabad		29.08.11	30.08.11	40
71	Roving Programme for Clerks of OBC		26.09.11		50

	NAME OF PROGRAMME		DURATION		
	NAME OF PROGRAMME	VENUE	ТО	FROM	TRAINESS
72	Roving Programme for Clerks of OBC		27.09.11		28
73	Programme for Heritage Foods		29.09.11		55
74	Training Prog. for HDFC		26.12.11	29.12.11	26
75	Roving Programme (for Clerks) for OBC, Hyderabad		26.03.12		47
76	Roving Programme (for Officers) for OBC, Hyderabad		27.03.12		35
	TOTAL OTHERS				889
	IT PROGRAMMES				
77	Certificate Course in Embedded Systesm-I		06.06.11	06.10.11	31
78	Mini Projects for B.Tech students-I		06.06.11	06.07.11	93
79	Mini Projects for B.Tech students-II		06.07.11	06.08.11	12
80	Certificate Course in Embedded Systesm-II		11.07.11	11.11.11	14
81	Certificate Course in Embedded Systesm-III		21.09.12	21.01.12	12
82	B.Tech (ECE)		05.12.11	31.03.12	510
83	B.Tech (EEE)				207
84	B.Tech (CSE)				335
85	B.Tech (IT)				296
86	MCA				72
87	B.Tech (CSE)		02.01.12	30.03.12	193
88	B.Tech (ECE)		02.01.12	30.03.12	103
89	B.Tech (IT)		02.01.12	30.03.12	115
90	B.Tech (EEE)		02.01.12	30.03.12	62
91	B.Tech. (EIE)		02.01.12	30.03.12	4
	TOTAL IT PROGRAMMES				2059
	GRAND TOTAL				4572

## SEMINARS AND WORKSHOPS

			DURA	TION	
	NAME OF PROGRAMME	VENUE	ТО	FROM	TRAINESS
	M/o.FPI				
1	W/S on Food Processing (MoFPI)	Cochin	15.12.11		170
2	W/S on Food Processing (MoFPI)	Thanjavur	16.02.12		150
3	W/S on Food Processing (MoFPI)	Dharmapuri	20.03.12		225
4	W/S on Food Processing (MoFPI)	Vizag	31.03.12		200
	TOTAL M/0.FPI				745
	DC (HANDICRAFTS)				
5	Regional Review Workshop of SouthernRegion under AHVY (DC, Handicrafts)		24.05.11	25.05.11	120
	OTHERS				
6	W/S on Protection & Management of IPRs among Enterprises (sponsored by Andhra Bank, SBH, NABARD & M/s.Sri Ram Corpn.)		20.04.11		75
7	II Qrtly.Review Meet with CMOs of CRMA		20.04.11	21.04.11	22
8	CRR Campaign	Bangalore			120
9	CRR Campaign	Vizag			120
10	CRR Campaign	Cochin			120
11	CRR Campaign				136
12	ESDPs in IT Follow up workshop		30.06.11		66
13	W/S on Dev.of Herbal Health Clusters		05.07.11		12
14	Business Meet-cum-Exposure visit for Kenya Delegates		22.09.11	24.09.11	11
15	Review Workshop on 2010-11 Apex Programs		13.12.11		30
16	Workshop on Arts & Crafts		26.01.12	28.01.12	120
17	W/S on Livelihood Promotion & Skill Development Strategies for Mission Mode Approach				

			DURA	ATION	
	NAME OF PROGRAMME	VENUE	ТО	FROM	TRAINESS
18	Inagurual function of Hindi Teaching Scheme		20.01.12		55
19	Review Workshop on PI programmes		30.01.12		40
20	Review Workshop on APEX programmes		01.02.12		40
21	Awareness & Motivation Campaign for ESDP Training		06.02.12		150
22	Meet on Evaluation of ESDPs by JPS Associates		10.02.12		20
23	Bankers Meet for ESDP (WAWWD)		27.02.12		90
24	Bankers Meet for ESDP (WAWWD)		16.03.12		90
25	Bankers Meet for ESDP (CCIT)		19.03.12	20.03.12	300
26	Bankers Meet for ESDP (CCIT)		21.03.12	22.03.12	300
27	Bankers Meet for ESDP (CCIT)		27.03.12	28.03.12	300
28	Bankers Meet for ESDP (CCIT)		29.03.12	30.03.12	300
29	W/S on Product Process Improvement (KVIC)	ni-msme	31.03.11	14.04.11	20
30	W/S on National Child Rights for CRY		22.6.11	24.6.11	45
31	South India Partners Meet of M/o.Chatana Society, Hyderabad		29.06.11	01.07.11	25
32	W/S for Aide at Action		02.07.11	06.07.11	55
33	W/S on Balasahayoga Transition and Strategy Plan (Family Health International, Hyderabad)		12.07.11		80
34	National Deaf Women's Seminar		30.07.11	31.07.11	145
35	Workshop on B2B for Aide et Action		02.08.11	06.08.11	31
36	Workshop for Aide et Action		25.08.11	27.08.11	47
37	State Level Workshop on School Mapping at Secondary Level (RMSA), Hyderabad		11.11.11	13.11.11	50
38	Workshop on E-Waste Management (Toxic Link)		24.11.11		110
39	Scope of Management Graduates in Various Sectors for Kohinoor Business School, Mumbai		09.12.11		145
40	State Level Workshop on School Mapping at Secondary Level (RMSA), Hyderabad		20.12.11	21.12.11	140

		VENILIE	DURA	ATION		
	NAME OF PROGRAMME	VENUE -	ТО	FROM	TRAINESS	
41	State Level Workshop on Preparation of Training Modules Secondary Level (Social Studies) (RMSA), Hyderabad		23.12.11	27.12.11	38	
42	State Level Workshop on Preparation of Training Modules Secondary Level (Maths & S.Sciences) (RMSA), Hyderabad		23.12.11	27.12.11	40	
43	State Level Workshop on Preparation of Training Modules Secondary Level (English & Telugu) (RMSA), Hyderabad		23.12.11	27.12.11	40	
44	APLLG Workshop: APMAS, Hyderabad		27.12.11		25	
45	Interstate Annual Workshop for DE Coordinators for American India Foundation, New Delhi		19.03.12	21.03.12	80	
46	Internal Auditors Meeting for Heritage Foods		28.03.12		55	
47	Senior Executives Meeting for Heritage Foods		29.03.12	30.03.12	52	
	TOTAL OTHERS					
	TOTAL SEMINARS AN	D WORKSH	IOPS		4705	

## **INTERNATIONAL PROGRAMMES**

	NAME OF PROGRAMME VENUE		DURA		
	NAME OF PROGRAMME	VENUE	ТО	FROM	TRAINESS
1	Communication Skills in English and Promotion of MSMEs (EPMSMEs)		08.08.11	28.10.11	19
2	Communication Skills in English and Promotion of Food Processing Enterprises for Women (EPFPW)		08.08.11	28.10.11	13
3	Communication Skills in English and information Systems & Services for SMEs (EISSMEs)		08.08.11	28.10.11	14
4	Communication Skills in English and information and Communications Technology for Business Promotion of SMEs (EIBPSMEs)		08.08.11	28.10.11	12
5	Communication Skills in English and Capacity Building for providing Alternative Livelihood Opportunities for the Poor (ECBALO)		08.08.11	28.10.11	11

			DURA	DURATION	
	NAME OF PROGRAMME	VENUE	ТО	FROM	TRAINESS
6	Tourism and Hospitality Management (THM)		05.09.11	28.10.11	27
7	Innovative Strategies for SME Development (ISSD)		05.09.11	28.10.11	19
8	Enterprise Development through Micro Finance (EDMF)		05.09.11	28.10.11	14
9	Empowerment of Women through Enterprises (EWE)		14.11.11	06.01.12	16
10	Intellectual Property Rights & Implications for SMEs (IPRIS)		14.11.11	06.01.12	12
11	Training Methods & Skills for Managements (TMSM)		14.11.11	06.01.12	30
12	SME Financing: Approaches & Strategies (SMEFAS	)	14.11.11	06.01.12	13
13	TQM & ISO 9001:2008, 14001:2004, & Six Sigma (TQM		14.11.11	06.01.12	29
14	Planning & Promotion of Agro & Food Enterprises (PAFE)		14.11.11	06.01.12	20
15	Regional Perspective of Developing & Developed Countries Coop.for SMEs Competitiveness, Marketing and Partnership (TCS sponsored)		14.11.11	25.11.11	10
16	Promotion of Micro Enterprises (POME)		23.01.12	16.03.12	22
17	Promotion of Financial Markets (PFM)		23.01.12	16.03.12	20
18	ToT in Entrepreneurship & SD (ToT-ESD)		23.01.12	16.03.12	15
19	Micro Credit for Promotion of Sustainable SHG Livelihood (MPSL)		23.01.12	16.03.12	15
20	Management Consultancy Services for SMEs(MCSS)		23.01.12	16.03.12	17
21	Tourism and Hospitality Management (THM)		23.01.12	16.03.12	33
22	ToT on Entrepreneurship Development for Women Trainers-Motivators: sponsored under TCS Co-Plan)		27.02.12	16.03.12	15
23	Entrepreneurship Development in Food Processing Sector for Executives of Africa Region: sponsored by MEA & MoFPI under India-Africa Forum Summit (IAFS)		27.02.12	10.03.12	9
24	Training of Trainers on Entrepreneurship Development in Food Processing Sector (IAFS)		12.03.12	30.03.12	7
	TOTAL INTERNATIONAL PROGR	AMMES			412

## **RESEARCH AND CONSULTANCY**

Sl. No	NAME OF THE PROJECT					
1	DEVELOPMENT OF HANDLOOM CLUSTER AT MUBARAKPUR, U.P.					
2	DEVELOPMENT OF HANDLOOM CLUSTER AT BARABANKI, U.P.					
3	INTELLECTUAL PROPERTY RIGHTS FACILITATION CENTRE (IPFC)					
4	SETTING UP OF MICRO-BUSINESS CENTRES (UPA)					
5	RESOURCE CENTRE FOR TRANDITIONAL PAINTINGS SPONSORED BY DEVELOPMENT COMMISSIONER (HANDICRAFTS)					
6 to 42	CLUSTER RESOURCE-CUM-MONITORING AGENCY FOR 37 CLUSTERS IN AP					
43 to 66	CLUSTER RESOURCE-CUM-MONITORING AGENCY FOR 24 CLUSTERS IN KERALA					
67	DIAGNOSTIC STUDY ON LANGUISHING CRAFTS: CHERIYAL PAINTING, A.P.					
68	DIAGNOSTIC STUDY ON LANGUISHING CRAFTS: RAJA RANI DOLLS, TIRUPATI.					
69	DIAGNOSTIC SURVEY OF THREE HERBAL-HEALTH & COSMETIC CLUSTERS:(1) RATNAGIRI (MAHARASHTRA), (2) PAUBIDARI (KARNATAKA) AND(3) TRISSUR (KERALA) AND PREPARATION OF DPR					
70	PREPARATION OF A FILM ON KVIC CLUSTERS					
71	EVALUATION STUDY OF ON-GOING SCHEMES OF NBCFDC IN KERALA (NOTIFIED BACKWARD COMMUNITIES)					
72	EVALUATION STUDY OF ON-GOING SCHEMES OF NBCFDC IN KERALA (FISHERIES)					
73	EVALUATION STUDY OF ON-GOING SCHEMES OF NBCFDC IN KARNATAKA					
74	SURVEY OF TEXTILE & APPAREL MANUFACTURING CLUSTERS DEVELOPMENT AT SOLAPUR, MALEGAON AND BHIWANDI IN MAHARASHTRA SPONSORED BY MAHARASHTRA STATE MINORITIES COMMISSION, MUMBAI					

	Trai	ning	Research & Consultancy	Educational		
Year	Year No. of No. of Programmes Participants No. of Projects		No. of Programmes	No. of Students		
1962-63	3	80	1			
1963-64	6	159	2			
1964-65	9	223	1			
1965-66	12	199	1			
1966-67	14	189	6			
1967-68	15	186	6			
1968-69	14	156	6			
1969-70	14	314	4			
1970-71	22	313	12			
1971-72	23	394	12			
1972-73	39	881	17			
1973-74	45	1932	14			
1974-75	42	2078	4			
1975-76	61	1666	14			
1976-77	76	1319	15			
1977-78	103	1634	19			
1978-79	62	1324	10			
1979-80	79	1189	11			
1980-81	63	1234	13			
1981-82	59	1199	14			
1982-83	92	1426	9			
1983-84	78	995	13			
1984-85	70	987	16			
1985-86	66	1158	22			
1986-87	97	1772	18			
1987-88	85	1484	16			

## Performance indicators since inception (1962 – 2012)

	Train	ning	Research & Consultancy	Educat	ional
Year	No. of Programmes	No. of Participants	No. of Projects	No. of Programmes	No. of Students
1988-89	86	1397	9		
1989-90	92	1515	6		
1990-91	61	1254	7		
1991-92	114	1358	6		
1992-93	110	1938	4		
1993-94	113	2011	3		
1994-95	57	715	2		
1995-96	42	756	6		
1996-97	66	1141	5		
1997-98	88	1597	11		
1998-99	559	23094	9	1	7
1999-00	238	8257	9	26	853
2000-01	164	4687	14	33	1216
2001-02	164	4740	11	45	1192
2002-03	382	16592	23	33	809
2003-04	611	37434	33	32	619
2004-05	241	7948	20	39	834
2005-06	242	9014	23	37	626
2006-07	213	6852	21	21	383
2007-08	157	5312	47	11	276
2008-09	187	8799	68	23	79
2009-10	215	10702	76	14	863
2010-11	676	22242	91		
2011-12	698	25079	74		
TOTAL	6825	228925	854	315	7757

		1	
Sl. No	Country	Trained	r I
1.	Afghanistan	370	2
2.	Algeria	15	
3.	Antigua and Barbuda	13	
4.	Angola	04	(°)
5.	Armenia	23	(°)
6.	Bangladesh	411	(°)
7.	Barbados	12	
8.	Belarus	04	
9.	Belize	10	í
10.	Benin	08	
11.	Bhutan	79	
12.	Bolivia	02	2
13.	Botswana	37	2
14.	Brazil	06	2
15.	Brunei	05	2
16.	Bulgaria	01	2
17.	Burkina Faso	11	2
18.	Burundi	06	4
19.	Cambodia	84	2
20.	Cameroon	05	2
21.	Cape Verde	01	2
22.	Chile	06	4
23.	China	02	4
24.	Colombia	03	4
25.	Costa Rica	15	4
26.	Cote D'Ivoire (Ivory Cost)	29	4
27.	Croatia	01	4
28.	Cuba	15	4

SI. No	Country	Trained
29.	Czech, Republic	02
30.	Dominica	02
31.	Dominican Republic	01
32.	Ecuador	13
33.	Egypt, Arab Rep. of	96
34.	El Salvador	13
35.	Eritrea	02
36	Estonia	02
37	Ethiopia	170
38	Fiji	44
39.	Gabon	01
40.	Gambia, The	30
41.	Georgia	13
42.	Ghana	323
43.	Greece	01
44.	Guatemala	08
45.	Guinea	08
46	Guyana	64
47.	Honduras	03
48.	India	03
49.	Indonesia	161
50.	Iran, Islamic Rep. of	56
51.	Iraq	160
52.	Jamaica	05
53.	Japan	01
54.	Jordan	59
55.	Kazakhstan	136
56.	Kenya	181

SI. No	Country	Trained	SI. No	Country	Trained
57.	Kiribati, Rep. of	03	86.	Panama	10
58.	Korea	28	87.	Papua New Guinea	41
59.	Kyrgyzstan	43	88.	Paraguay	02
60.	Lao PDR	67	89.	Peru	04
61.	Lesotho	20	90.	Philippines, The	233
62.	Liberia	28	91.	Poland	02
63.	Libya	04	92.	Romania	03
64.	Lithuania	08	93.	Russia	70
65.	Macedonia	03	94.	Rwanda	12
66.	Madagascar	47	95.	Samoa	12
67.	Malawi	139	96.	Saudi Arabia	02
68	Malaysia	193	97.	Senegal	32
69.	Maldives	71	98.	Seychelles	14
70.	Mali	02	99.	Sierra Leone	110
71.	Malta	05	100.	Singapore	05
72.	Mauritius	144	101.	Solomon Islands	25
73.	Mexico	19	102.	Somalia	11
74.	Mongolia	46	103.	South Africa	89
75	Morocco	17	104.	Sri Lanka	442
76.	Mozambique	11	105.	St. Kitts & Nevis (WI)	01
77	Myanmar	223	106.	St. Lucia (WI)	08
78.	Namibia	27	107	St. Vincent (WI)	02
79.	Nepal	138	108.	Sudan	270
80.	Nicaragua	10	109.	Suriname	23
81.	Niger	07	110.	Swaziland	20
82.	Nigeria	273	111.	Syrian Arab Rep.	122
83.	Oman	83	112	Tajikistan	34
84.	Pakistan	04	113.	Tanzania	284
85.	Palestine	18	114.	Thailand	158

Sl. No	Country	Trained
115.	Timor Leste	02
116.	Togo	05
117.	Tonga	07
118.	Trinidad & Tobago	24
119.	Tunisia	06
120.	Turkey	18
121.	Turkmenistan	06
122.	Tuvalu	01
123.	Uganda	341
124.	United Arab Emirates	01
125.	Ukraine	06
126.	USA	15
127.	Uzbekistan	122
128.	Vanuatu	02
129.	Venezuela	05
130.	Vietnam	110
131.	Yemen	118
132.	Zaire (Democratic Republic of Congo)	11
133.	Zambia	183
134	Zimbabwe	118
	Total:	7559

## **FINANCIAL STATEMENTS**

## **Satyanarayana & Co.** CHARTERED ACCOUNTANTS

*5-5-88/5,* AMAR MANSION, RANIGUNJ, SECUNDERABAD-500003 PHONES OFF: 277 18 992 277 15 028 66339972 FAX: 040 - 277 14 8i4 G. SATYANARAYANA RES: 278 00 479 J. JAGANNADHA RAO RES: 277 65195 CH. SESHAGIRI RAO RES: 278 41 166 G. VENKATARATNAM RES: 278 00 569 E-MAIL: satco@Sol.netin

#### Auditors' Report

To The Director General, National Institute for Micro ,Small and Medium Enterprises (formerly known as NISIET) <u>Hyderabad- 500045</u>

- 1. We have audited the attached Balance Sheet of National Institute for Micro ,Small and Medium Enterprises (Nimsme) formerly known as NISIET, Hyderabad as at March 31, 2012, and the Income and Expenditure Account for the year ended on that date annexed thereto. These financial statements are the responsibility of the Society's management. Our responsibility is to express an opinion on these financial statements based on our audit.
- 2. We conducted our audit in accordance with the auditing standards generally accepted in India. Those Standards require that we plan and perform the audit to obtain reasonable assurance about whether the financial statements are free from material misstatements. An audit includes examining, on a test basis, evidence supporting the amounts and disclosures in the financial statements. An audit also includes assessing the accounting principles used and significant estimates made by the management, as well as evaluating the overall finanCial statement presentation. We believe that our audit provides a reasonable basis for our opinion.
- 3. Our comments on the financial statements for the year are as under:
  - a) Balances appearing under debtors, creditors, advance received / paid are subject to confirmation / reconciliation and consequential adjustments, the impact of which on these tinenctet statements IS not quantifiable by us.
  - b) Reference is invited to Note 4 of Schedule 25 regarding demand from Commissioner of Customs, Central Excise and Service Tax for Rs 388.04 lacs towards payment of Service tax for the period 2004-2005 to 2008-2009 and an equivalent amount of penalty levied. Also a show cause notice was issued for the year 2009-2010 towards payment of service of an amount of Rs 77.82 lacs. The Institute has filed an appeal before the Customs, Excise & Service Tax Appellate Tribunal, South bench Bangalore. We are not in a position to comment on the ultimate liability that may arise at a later date and its impact on the financial statements.

## Satyanarayana & Co. CHARTERED ACCOUNTANTS

#### *5-5-88/5,* AMAR MANSION, RANIGUNJ, SECUNDERABAD-500003

PHONES OFF: 277 18 992 277 15 028 66339972 FAX: 040 - 277 14 8i4 G. SATYANARAYANA RES: 278 00 479 J. JAGANNADHA RAO RES: 277 65195 CH. SESHAGIRI RAO RES: 278 41 166 G. VENKATARATNAM RES: 278 00 569 E-MAIL: satco@ Sol.netin

::2::

c) Internal controls are required to be strengthened in respect of programmes which are conducted by outside agencies on behalf of Ni-msme, particularly IT programmes where fee is collected in cash by those agencies and remitted to the Institute.

Also the scope of Internal Audit coverage needs to be enhanced in view of increase in activities of the Institute, particularly in areas of expenditure incurred on various programmes.

- d) According to the information and explanations given to us, Physical verification of the assets of the Institute was not carried out during the year. The Institute has also not updated the Fixed asset register .In the absence of the above information, we are not in a position to comment on the differences/discrepancies and their impact on these statements.
- e) Reference is invited to Note 2 of schedule 25 regarding non provision for Gratuity and Encashment of Earn Leave for the period from the inception of the institute to 31st March 1988 in the account, the impact of which on the financial statements is not ascertainable in the absence of information.
- 4. Subject to our comments given in paragraph 3 above, we report that:
  - a) We have obtained all the information and explanations, which to the best of our knowledge and belief were necessary for the purpose of our audit.
  - b) In our opinion proper books of account as required by law have been kept by the Society so far as appears from our examination of such books.
  - c) The Balance Sheet and Income and Expenditure account dealt with by this report are in agreement with the books of account.
  - d) In our opinion and to the best of our information and according to the explanations given to us, the said accounts read together with the Accounting Policies and Notes forming part of the accounts and subject to comments given in paragraph 3 above, the cumulative impact of which is not quantifiable, give a true and fair view in conformity with the accounting principles generally accepted in India:
    - (i) In the case of the Balance Sheet, of the affairs of the Society as at March 31, 2012;
    - (ii) In the case of the Income and Expenditure, of the Income for the year ended on that date.
    - (iii) In the case of Cash Flow Statement, of the cash flows for the year ended on that date.

Place: Secunderabad Date: 21-09-2012 For Satyanarayana & Co., Chartered Accountants (Firm Registration No.S-3680)

Sd/-J. Jagannadha Rao Partner Membership No.06239 **ni-msme**, Hyderabad

#### NATIONAL INSTITUTE FOR MICRO, SMALL AND MEDIUM ENTERPRISES YOUSUFGUDA, HYDERABD 500 045 BALANCE SHEET AS AT 31st MARCH 2012

BALANCE SHEET AS AT		(Amou	nt in ₹)
DESCRIPTION	Schedule	2011-12	2010-11
CORPUS/CAPITAL FUND AND LIABILITIES	Conodalo	201112	2010 11
CORPUS / CAPITAL FUND	1	61165535	61165535
RESERVES AND SURPLUS	2	48971361	27277930
EARMARKED / ENDOWMENT FUNDS	3	9576744	19711438
SECURED LOANS AND BORROWINGS	4	0	0
UNSECURED LOANS AND BORROWINGS	5	10125	10125
DEFERRED CREDIT LIABILITIES	6	0	0
CURRENT LIABILITIES AND PROVISIONS	7	36105731	41686324
TOTAL		155829496	149851352
ASSETS			
FIXED ASSETS	8	20892775	19041608
INVESTMENTS-EARMARKED/ENDOW-	C C		
MENT FUNDS	9	0	0
INVESTMENTS - OTHERS	10	0	0
CURRENT ASSETS, LOANS, ADVANCES	11	134936721	130809744
MISCELLANEOUS EXPENDITURE			0
(to the extent not written off or adjusted)			0
TOTAL		155829496	149851352
SIGNIFICANT ACCOUNTING POLICIES	24		
NOTES TO ACCOUNTS	25		
Sd/- Sd/-		Sd/-	
Admn.& Accounts Officer Chief Administrative C	Officer	Director (	General.
	For S Cha	our report of Satyanarayan rtered Accour m Regn.No.S	a & Co., ntants
Place: Hyderabad Date: 21.09.2012		Sd/- Jagannadha I Partner nbership No.0	

#### NATIONAL INSTITUTE FOR MICRO, SMALL AND MEDIUM ENTERPRISES YOUSUFGUDA, HYDERABD 500 045 INCOME AND EXPENDITURE ACCOUNT FOR THE YEAR ENDED 31st MARCH 2012

INCOME AND EXPENDITURE ACCOUNT FOR I		Amou)	
DESCRIPTION	Schedule	1	2010-11
(A) INCOME			
Income from Sales / Services	12	0	0
Grants / Subsidies	13	196172317	186089539
Fees / Subscriptions	14	14186373	12607920
Income from Investments	15	0	0
(Income from Investments from earmarked/			
endowment funds transferred to /Funds)			
Income from Royalty, Publications, etc.	16	1162268	2069553
Interest Earned	17	5127907	4035605
Other Income	18	159543	341025
Increase/(decrease) in stock of finished	19	0	0
goods and works-in-progress)			
Total (A)		216808408	205143642
(B) EXPENDITURE			
Establishment Expenses	20	44814899	51200897
Other Administrative Expenses, etc.	21	148069135	131769828
Expenditure on Grants, Subsidies, etc.	22	0	0
Interest/Bsnk charges	23	32614	32262
Depreciation (Net Total at the year-end-			
corresponding to Schedule 8)		1878849	1840902
Total (B)		194795497	184843889
Balance being excess of Income over			
Expenditure (A-B)		22012911	20299753
Add: Prior period income/(-) Expenditure		-319480	105501
Net income		21693431	20405254
Transfer to Special Reserve (Specify each)		0	0
Transfer to General Reserve		21693431	20405254
Transfer to Capital Fund		0	0
Significant Accounting Policies	24		
Notes To Accounts	25		
Sd/- Sd/- Admn.& Accounts Officer Chief Administrative Of		Sd/- Director G er our report of ev	
	Cha	Satyanarayana a rtered Accountan irm Regn.No.S-3	ts

Place: Hyderabad

Date: 21.09.2012

Sd/-J. Jagannadha Rao Partner Membership No.06239

	SCHEDULES FO	ORMING	PART OF B	ALANCE S	SHEET AS A	T 31st MAR		nt - Rs.)
					201	1-12	201	/
SCHEDULE 1 -	CORPUS / CAP		ND:		201	1 12	201	0 11
	at the beginning				61165535		61165535	
	tributions toward			Lund	01100000		01100000	
					<u> </u>			
	duct): Balance of			iture) trans	sferred 0	61165535	0	61165535
	AS AT THE YE					C4465525		C44CEE2E
						61165535		61165535
SCHEDULE 2 -		D SURPL	<u>_05</u> :					
1. Capital I					702420		702120	
	s per last Accour				783139		783139	
	ddition during the					700400	0	700400
	ess: Deductions	auring the	e year			783139	0	783139
	tion Reserve:							
	s per last Accour						0	
	ddition during the						0	
	ess: Deductions	during the	e year				0	0
3. Special								
	<u>s per last Accour</u>				1248585		1248585	
A	ddition during the	<u>e year</u>			0	1040505	0	1010505
	ess: Deductions	during the	e year		0	1248585	0	1248585
4. General							10.100.50	
	s per last Accour				25246206		4840952	
A	ddition/Less: Add	<u>dition duri</u>	ing the year		21693431		20405254	
						46939637		25246206
	тот					48971361		27277930
SCHEDULE 3 - E	EARMARKED / E	NDOWM	ENT FUND	S FUNI	D-WISE BRE	EAK UP		
					201	11-12		2010-11
				Capital	Recurring	Activities	Total	2010-11
a) Opening bala	nce of the funds			14601191	0	5110247	19711438	3423790
b) Additions to th	ne funds:							
i.Grants fro	om Ministries for	Activities		0	0	166660259	166660259	168447854
ii.Grants fr	om Ministry of M	SME		0	0	0		19636000
iii. Income	from investment	s made		0	0	0	0	0
iv. Other a	dditions:Grants c	lue Minist	tries	63960	0	28270931	28334891	25549803
· · ·	TOTAL (a+b	)		14665151	0	200041437	214706588	217057447
c) Utilisation / E>	penditure towar	ds objecti	ives of fund	s				
i. Capital Expend	diture							
Fixed Assets	Training Building	g Interiors	6	5829832	0	0	5829832	0
	- IPFC (DC(MS			0	0	0	0	2517531
	- RCTP (DC(Ha			423735	0	0	423735	40939
	- CRMA (DC(Ha	andlloms)	Project	63960	0	0	63960	
	- Addl.floor over	D,E & F	Blocks	2640000	0	0	2640000	8698000
	otal c(i)			8957527	0	0	8957527	11256470
	e Expenditure							
	rogrammes & pr	oiects		0	0	196172317	196172317	186089539
	otal c(ii)			0	0	196172317	196172317	186089539
	TOTAL (c)	l	I	8957527	0	196172317	205129844	197346009
	CE AS AT THE Y		D (athta)					
	LEADAL THE	CAR-EN		5707624	0	3869120	9576744	19711438

	SHEETASA	T 31st MAR	CH 2012 (Amour	nt - Rs.)
	201	1-12	201	,
SCHEDULE 4 - SECURED LOANS AND BORROWINGS:				
1. Central Government				
2. State Government (Specify)				,
3. Financial Institutions				
a. Term Loans			0	
- Interest accrued and due			0	
			0	
b. Other Loans (Specify)			0	
- Interest accrued and due			0	
4. Other Institutions and Agencies				
5. Debentures and Bonds				
6. Others (Specify)				
TOTAL		0		
	201	1-12	201	0-11
CHEDULE 5 - UNSECURED LOANS AND BORROWINGS:				
1. Central Government		10125		1012
2. State Government (Specify)				
3. Financial Institutions				
4. Banks:				
a. Term Loans				
b. Other Loans (Specify)				
5. Other Institutions and Agencies				
6. Debentures and Bonds				
7. Others (Specify)				
TOTAL		10125		1012
	201	1-12	201	0-11
CHEDULE 6 - DEFERRED CREDIT LIABILITIES:				
a) Aceptances secured by hypothecation of capital equipment and				
other assets		0		
b) Others		0		
TOTAL		0		
	201	1-12	201	0-11
CHEDULE 7 - CURRENT LIABILITIES AND PROVISIONS				
A. CURRENT LIABILITIES				
		0		
1. Acceptances		0		
2. Sundry Creditors:				
a) For Goods	0		0	
b) Others	6244729	6244729	5394494	539449
3. Advances Received		0		
<ol><li>Interest accrued but not due on:</li></ol>				
a) Secured Loans / borrowings	0			
b) Unsecured Loans / borrowings	0	0		
5. Statutory Liabilities:				
a) Overdue	0			
b) Others	0	0	0	
6. Other current Liabilities: Outstanding expenses				202040
TOTAL (A)		29861002 36105731	36291830	362918 <b>4168632</b>
		30105731		4100034
B. PROVISIONS				
1. For Taxation		0		
2. Gratuity	0		0	
Add: Provision	0		0	
Less: Paid to RBFC	0	0	0	
3. Superannuation / Pension		0		
4. Earned Leave Encashment	0		0	
Add: Provision	0		0	
Less: Paid to RBFC	0	0		
5. Trade Warranties / Claims		0		
6. Others (Specify)		0		
TOTAL (B)		0 <b>36105731</b>		4168632
TOTAL (A + B)				4460624

ASSETS
- FIXED
8(a)
SCHEDULE

Asets         For the year         As on         For the year         As on         As on </th <th></th> <th></th> <th>GROSS</th> <th><b>GROSS BLOCK</b></th> <th></th> <th>Adjuste</th> <th>Adjusted upto 31.3.2011 on account of</th> <th>2011 on act</th> <th>count of</th> <th>NET BLOCK</th> <th>LOCK</th>			GROSS	<b>GROSS BLOCK</b>		Adjuste	Adjusted upto 31.3.2011 on account of	2011 on act	count of	NET BLOCK	LOCK
Tanucation of the state of the st	Darticulare of Accode	Ac 2A	For th	e year	Ac on			Conital		Ac on	Ac on
Non-Plan         783139         0         783139         0         0         0         0         0         0         0         0         0         0         0         0         0         0         0         0         0         0         0         0         0         0         0         0         0         0         0         0         0         0         0         0         0         0         0         0         0         0         0         0         0         0         0         0         0         0         0         0         0         0         0         0         0         0         0         0         0         0         0         0         0         0         0         0         0         0         0         0         0         0         0         0         0         0         0         0         0         0         0         0         0         0         0         0         0         0         0         0         0         0         0         0         0         0         0         0         0         0         0         0         0         0	rarticulars of Assets	1.4.2011	Additions	Sale/ Adj.	31.3.2012	Grant	As on 31.3.2012	Fund	Total	as on 31.3.2012	31.3.2011
1. Land         783139         0         783139         0         783139         0         0         0         0         0         0         0         0         0         0         0         0         0         0         0         0         0         0         0         0         0         0         0         0         0         0         0         0         0         0         0         0         0         0         0         0         0         0         0         0         0         0         0         0         0         0         0         0         0         0         0         0         0         0         0         0         0         0         0         0         0         0         0         0         0         0         0         0         0         0         0         0         0         0         0         0         0         0         0         0         0         0         0         0         0         0         0         0         0         0         0         0         0         0         0         0         0         0         0         0	Non-Plan										
2. Internal Roads         332011         0         332011         0         332018           3. Buildings         3.3.2011         0         332011         0         1830168           3. Buildings         8.74630         0         874630         0         888334           5. Plant, Machinery & Equipment         2633254         0         267307         0         267307           6. Books & Periodicals         2719188         0         0         2407245         0         2407245           7. Transport-Motor Vehicles         115069         0         0         115069         0         104813           8. Sundry Assets         41276         0         2407245         0         2407245           7. Transport-Motor Vehicles         115069         0         41276         0         41273           8. Sundry Assets         41276         0         233275         0         787940         0           1. Transport-Motor Vehicles         1355769         0         43273         0         787940           9. Sundry Assets         41273         0         3332755         0         787940           1. Furmiture & Fixtures         1355769         0         787796         0	1. Land	783139	0	0		0	0	0	0	783139	1
3. Buildings       1834158       0       1834158       0       1830168         4. Furniture & Fixtures       874630       0       874630       0       868334         5. Plant, Machinery & Equipment       2633254       0       868334       0       2407245         6. Books & Periodicals       2719188       0       2719188       0       2407245         7. Transport - Motor Vehicles       115069       0       141276       0       2407245         7. Transport - Motor Vehicles       115069       0       0       104813       0       2407245         8. Sundry Assets       115069       0       0       115069       0       104813         8. Sundry Assets       41276       0       0       14276       0       2407245         9. Sundry Assets       41276       0       0       104813       0       104813         9. Sundry Assets       41276       0       0       104813       0       104813         1. Functure & Fixtures       1357796       0       1357796       0       1327796       0         1. Funniture & Fixtures       1356769       0       1355769       0       1327796       0       1327796       0 </td <td>2. Internal Roads</td> <td>332011</td> <td>0</td> <td>0</td> <td></td> <td>0</td> <td>0</td> <td>332010</td> <td>332010</td> <td>1</td> <td>1</td>	2. Internal Roads	332011	0	0		0	0	332010	332010	1	1
4. Furniture & Fixtures $874630$ $0$ $874630$ $0$ $868334$ 5. Plant, Machinery & Equipment $2633254$ $0$ $0$ $267307$ 6. Books & Periodicals $2719188$ $0$ $0$ $2407245$ 7. Transport - Motor Vehicles $115069$ $0$ $2407245$ $0$ 7. Transport - Motor Vehicles $115069$ $0$ $14276$ $0$ $2407245$ 8. Sundry Assets $115069$ $0$ $0$ $1276$ $0$ $2407245$ 8. Sundry Assets $115069$ $0$ $0$ $0$ $0$ $0$ $0$ 8. Sundry Assets $115069$ $0$ $0$ $0$ $0$ $0$ $0$ 8. Sundry Assets $0$ $0$ $0$ $0$ $0$ $0$ $0$ $0$ 9. Sundry Assets $0$ $0$ $0$ $0$ $0$ $0$ $0$ $0$ $0$ $0$ $0$ $0$ $0$ $0$ $0$ $0$ $0$ $0$ $0$ $0$ $0$ $0$ $0$	3. Buildings	1834158	0	0	1	0	1830168	3989	1834157	1	1
5. Plant, Machinery & Equipment $2633254$ 0 $0$ $2627307$ 6. Books & Periodicals $2719188$ 0 $2407245$ 7. Transport - Motor Vehicles $115069$ 0 $115069$ 07. Transport - Motor Vehicles $115069$ 0 $116769$ 08. Sundry Assets $41276$ 0 $0$ $115069$ 08. Sundry Assets $41276$ 0 $0$ $115069$ 09. Sundry Assets $41276$ 0 $0$ $116969$ 010. Transport - Motor Vehicles $115069$ 0 $1165769$ 09. Sundry Assets $0$ $0332725$ $0$ $0$ $127796$ 10. Total Non-Plan $9332725$ $0$ $0$ $125769$ $0$ 10. Furniture & Fixtures $1355769$ $0$ $135769$ $0$ $1227796$ 10. Eurniture & Fixtures $1355769$ $0$ $0$ $1327796$ 11. Furniture & Fixtures $1355769$ $0$ $1327796$ $0$ 13. Books & Peridicals $7887528$ $0$ $0$ $1327796$ 14. Buildings $12207513$ $0$ $12207513$ $0$ $5468970$ 15. Wells $86220$ $0$ $1325769$ $0$ $0$ $1327796$ 16. Tennis court $15922$ $0$ $1325769$ $0$ $0$ $0$ 16. Tenniture & Fixtures $135769$ $0$ $1325769$ $0$ $0$ 16. Total $12207513$ $0$ $0$ $1326763$ $0$ $0$ 17. Electric Installations<		874630	0	0		0	868334	6295	874629	1	1
6. Books & Periodicals $2719188$ 0 $2719188$ 0 $2407245$ 7. Transport-Motor Vehicles $115069$ 0 $115069$ 0 $104813$ 8. Sundry Assets $41276$ 0 $0$ $115069$ 0 $104813$ 8. Sundry Assets $41276$ 0 $0$ $115069$ 0 $104813$ Pare $9332725$ $0$ $9332725$ $0$ $8779140$ 7. Turniture & Fixtures $1355769$ $0$ $9332725$ $0$ $7879140$ Pare $1.$ Furniture & Fixtures $1355769$ $0$ $0$ $327726$ $0$ 7. Elant, Mice & Equipment $5768383$ $0$ $0$ $1327796$ $2.$ Plant, Mice & Fixtures $1355769$ $0$ $1327796$ $0$ $2.$ Plant, Mice & Equipment $5768383$ $0$ $6416973$ $2.$ Plant, Mice & Equipment $5768383$ $0$ $6416973$ $3.$ Books & Peridicals $12207513$ $0$ $5788728$ $0$ $4.$ Buildings $12207513$ $0$ $1327796$ $0$ $5.$ Wells $86220$ $0$ $0$ $135779$ $0$ $6.$ Termis court $12207513$ $0$ $2468970$ $7.$ Electric Installations $238492$ $0$ $0$ $238498$ $6.$ Termis court $15922$ $0$ $0$ $238408$ $7.$ Electric Installations $2755827$ $0$ $0$ $2756827$ $6.$ Total Plan $0$ $0$ $0$ $0$ $0$ $7.$ Total Plan $0$ $0$ $0$ <td></td> <td>2633254</td> <td>0</td> <td>0</td> <td></td> <td>0</td> <td>2627307</td> <td>5943</td> <td>2633250</td> <td>4</td> <td>4</td>		2633254	0	0		0	2627307	5943	2633250	4	4
Transport - Motor Vehicles       115069       0       104813         8. Sundry Assets $41276$ 0 $41276$ 0 $41273$ 8. Sundry Assets $41276$ 0 $0$ $0$ $41273$ 8. Sundry Assets $41276$ 0 $0$ $0$ $41273$ 9. Sundry Assets $41276$ 0 $0$ $0$ $41273$ Plan $9332725$ $0$ $9332725$ $0$ $787940$ Plan $1.5$ Funtiure & Fixtures $1355769$ $0$ $1327796$ $1327796$ 1. Furniture & Fixtures $1355769$ $0$ $1355769$ $0$ $1327796$ 2. Plant, Mic & Equipment $576333$ $0$ $7887528$ $0$ $1327796$ 3. Books & Peridicals $7887528$ $0$ $7887528$ $0$ $5468970$ 4. Buildings $12207513$ $0$ $7887528$ $0$ $5468970$ 5. Wells $86220$ $0$ $7887528$ $0$ $5468970$ 6. Tennis court $12207513$ $0$ $2207513$ $0$ $5015332$ <	6. Books & Periodicals	2719188	0	0		0	2407245	311942	2719187	1	1
8. Sundry Assets $41276$ $0$ $0$ $41276$ $0$ $41276$ $0$ $41276$ Total Non-Plan $9332725$ $0$ $0$ $9332725$ $0$ $7879140$ Total Non-Plan $9332725$ $0$ $0$ $9332725$ $0$ $7879140$ Total Non-Plan $9332725$ $0$ $0$ $9332725$ $0$ $7879140$ Plan $1.5$ $1.5$ $1.5$ $0$ $0$ $0$ $0$ $7879140$ Plan $1.5$ $1.5$ $1.5$ $0$ $0$ $0$ $0$ $0$ $0$ $0$ $0$ $0$ $0$ $0$ $0$ $0$ $0$ $0$ $0$ $0$ $0$ $0$ $0$ $0$ $0$ $0$ $0$ $0$ $0$ $0$ $0$ $0$ $0$ $0$ $0$ $0$ $0$ $0$ $0$ $0$ $0$ $0$ $0$ $0$ $0$ $0$ $0$ $0$ $0$ $0$ $0$ $0$ $0$ $0$ <	7. Transport - Motor Vehicles	115069	0	0		0	104813	10255	115068	1	1
Total Non-Plan         9332725         0         9332725         0         7879140           Plan         9332725         0         9332725         0         7879140           Plan         1. Furniture & Fixtures         1355769         0         1327796         0           2. Plant, M/c & Equipment         5768383         0         0         1355769         0         1327796           3. Books & Peridicals         1355769         0         7887528         0         5468970           3. Books & Peridicals         7887528         0         7887528         0         5468970           4. Buildings         12207513         0         7887528         0         7887528         0         5015332           5. Wells         86220         0         12207513         0         7207513         0         7031           6. Tennis court         15922         0         0         238492         0         7031           7. Electric Installations         238492         0         238492         0         238488           7. Electric Installations         238492         0         238492         0         238488           7. Electric Installations         23559827         0 </td <td>8. Sundry Assets</td> <td>41276</td> <td>0</td> <td>0</td> <td></td> <td>0</td> <td>41273</td> <td>0</td> <td>41273</td> <td>3</td> <td>3</td>	8. Sundry Assets	41276	0	0		0	41273	0	41273	3	3
Total Non-Plan         9332725         0         7879140           Total Non-Plan         9332725         9         7879140           Plan         1         1         1         1         1         1         1         1         1         1         1         1         1         1         1         1         1         1         1         1         1         1         1         1         1         1         1         1         1         1         1         1         1         1         1         1         1         1         1         1         1         1         1         1         1         1         1         1         1         1         1         1         1         1         1         1         1         1         1         1         1         1         1         1         1         1         1         1         1         1         1         1         1         1         1         1         1         1         1         1         1         1         1         1         1         1         1         1         1         1         1         1         1											
Plan       1355769       0       1327796         Plan       1355769       0       1327796       1327796         1. Furniture & Fixtures       1355769       0       1327796       1327796         1. Furniture & Fixtures       1355769       0       5468970       1327796         2. Plant, M/c & Equipment       5768383       0       6       568383       0       5468970         3. Books & Peridicals       7887528       0       7887528       0       5468970       13207513       0       5468970         3. Books & Peridicals       7887528       0       7887528       0       5468970       13207513       0       5468970         3. Books & Peridicals       7887528       0       7887528       0       5468970       13207513       0       5468970         4. Buildings       12207513       0       72377513       0       5015332       15015332         5. Wells       86220       0       86220       0       86220       0       86218       160       163628         6. Tennis court       15922       0       238492       0       238492       0       238488         7. Electric Installations       238492       0 <th>Total Non-Plan</th> <th>9332725</th> <th>0</th> <th>0</th> <th></th> <th>0</th> <th>7879140</th> <th>670434</th> <th>8549574</th> <th>783151</th> <th>783151</th>	Total Non-Plan	9332725	0	0		0	7879140	670434	8549574	783151	783151
Plan											
1. Furniture & Fixtures1355769013557690132579602. Plant, M/c & Equipment $5768383$ 0 $5768383$ 0 $5468970$ 2. Plant, M/c & Equipment $5768383$ 0 $5768383$ 0 $5468970$ 3. Books & Peridicals $7887528$ 0 $7887528$ 0 $6416973$ 4. Buildings $7887528$ 0 $7887528$ 0 $6416973$ 5. Wells $72207513$ 0 $72207513$ 0 $86218$ 6. Tennis court $15922$ 0 $86220$ 0 $86218$ 7. Electric Installations $238492$ 0 $238492$ 0 $238492$ 07. Electric Installations $238492$ 0 $238492$ 0 $238492$ 07. Electric Installations $238492$ 0 $238492$ 0 $8625887$ 0 $8626887$ 7. Electric Installations $238492$ 0 $238492$ 0 $8768887$ 0 $86268887$ 0 $86268887$ 0 $86268887$ 0 $86268887$ 0 $86268887$ 0 $86268887$ 0 $86268887$ 0 $86268887$ 0 $86268887$ 0 $86268887$ $9668887$ $9668887$ $966888868688887$ $966888686888868688868688868688886868888688688868868888$	Plan										
2. Plant, M/c & Equipment $5768383$ 0 $6768383$ 0 $5468970$ 3. Books & Peridicals $7887528$ $0$ $7887528$ $0$ $6416973$ 3. Books & Peridicals $7887528$ $0$ $7887528$ $0$ $6416973$ 4. Buildings $7207513$ $0$ $0$ $616332$ $0$ 5. Wells $86220$ $0$ $0$ $86220$ $0$ $616332$ 6. Tennis court $15922$ $0$ $0$ $86220$ $0$ $86218$ 7. Electric Installations $238492$ $0$ $0$ $238492$ $0$ $238492$ $0$ 7. Electric Installations $238492$ $0$ $0$ $238492$ $0$ $238492$ $0$ 6. Total Plan $27559827$ $0$ $0$ $27559827$ $0$ $0$ $18560808$	1. Furniture & Fixtures	1355769	0	0		0	1327796	27970	1355766	3	3
3. Books & Peridicals       7887528       0       6416973         4. Buildings       12207513       0       7887528       0       6416973         4. Buildings       12207513       0       12207513       0       5015332         5. Wells       86220       0       0       12207513       0       5015332         5. Wells       86220       0       0       15922       0       86218       7031         6. Tennis court       15922       0       0       238492       0       7034       7031         7. Electric Installations       238492       0       0       238492       0       238492       0       238492       0       238498       16         7. Electric Installations       238492       0       238492       0       238492       0       238488       16         7. Electric Installations       238492       0       238492       0       238498       16       16       16       16       16       16       16       16       16       16       16       16       16       16       16       16       16       16       16       16       16       16       16       16       16 <td>2. Plant, M/c &amp; Equipment</td> <td>5768383</td> <td>0</td> <td>0</td> <td></td> <td>0</td> <td>5468970</td> <td>299406</td> <td>5768376</td> <td>7</td> <td>7</td>	2. Plant, M/c & Equipment	5768383	0	0		0	5468970	299406	5768376	7	7
4. Buildings $12207513$ 0 $12207513$ 0 $5015332$ 5. Wells $86220$ $86220$ $0$ $86220$ $0$ $86218$ 6. Tennis court $15922$ $0$ $0$ $15922$ $0$ $7031$ 7. Electric Installations $238492$ $0$ $0$ $238492$ $0$ $238492$ $0$ 7. Electric Installations $238492$ $0$ $0$ $238492$ $0$ $238492$ $0$ 7. Electric Installations $238492$ $0$ $0$ $238492$ $0$ $238492$ $0$ 7. Electric Installations $238492$ $0$ $0$ $238492$ $0$ $238498$ 7. Electric Installations $238492$ $0$ $0$ $238492$ $0$ $0$	3. Books & Peridicals	7887528	0	0	-	0	6416973	1470553	7887526	2	2
5. Wells       86220       0       86220       0       86218         6. Tennis court       15922       0       15922       0       7031         7. Electric Installations       238492       0       0       238492       0       238492       0       238492       0       238492       0       238492       0       238492       0       238492       0       238492       0       238492       0       238492       0       238492       0       238492       0       238492       0       238492       0       238492       0       238492       0       238492       0       238492       0       238492       0       238492       0       238492       0       238492       0       238492       0       238492       0       238492       0       238492       0       238492       0       238492       0       238492       0       238492       0       238492       0       238492       0       238492       0       238492       0       238492       0       238492       0       238492       0       238492       0       238492       0       238492       0       238492       0       238492       0	4. Buildings	12207513	0	0		0	5015332	7192166	12207498	15	15
6. Tennis court       15922       0       0       15922       0       7031         7. Electric Installations       238492       0       0       238492       0       238498         7. Electric Installations       238492       0       0       238492       0       238488         Total Plan       27559827       0       0       27559827       0       18560808	5. Wells	86220		0			86218	0	86218	2	2
7. Electric Installations       238492       0       238492       0       238488         Total Plan       27559827       0       0       27559827       0       18560808		15922		0			7031	8890	15921	1	1
Total Plan         27559827         0         27559827         0         18560808	7.	238492	0	0		0	238488	0	238488	4	4
Total Plan         27559827         0         27559827         0         18560808											
	<u> </u>	27559827	0	0		0	18560808	8998985	27559793	34	34
Total Non-Plan & Plan   36892552 0 0 36892552 0 26439948	Total Non-Plan & Plan	36892552	0	0	36892552	0	26439948	9669419	36109367	783185	783185

GROSS BLOCK           culars of Assets         As on         For the year         31           thinery & Equipment         1.4.2011         Additions         Sale/ Adj.         31           thinery & Equipment         1446592         0         0         0           thinery & equipment         1446592         0         0         0           chinery & equipment         1446592         0         0         0           chinery & equipment         413374         0         0         0           chinery & equipment         293174         0         0         0           chinery & equipment         2813254         0         0         0         0           chinery & equipment         2833254         0         0         0         0         0           sets         2731         0         0         0         0         0         0         0         0         0         0         0         0         0         0         0         0         0         0         0         0         0         0         0         0         0         0         0         0         0         0         0         0         0	-								
As on         For the year         31           1.4.2011         Additions         Sale/Adj.         31           1.4.2011         Additions         Sale/Adj.         31           1.446592         0         1446592         0         0           1446592         0         413374         0         0         0           1446592         0         413374         0         0         0         0           293174         0         293353         0         0         0         0         0           293174         0         21314         0         0         0         0         0         0         0         0         0         0         0         0         0         0         0         0         0         0         0         0         0         0         0         0         0         0         0         0         0         0         0         0         0         0         0         0         0         0         0         0         0         0         0         0         0         0         0         0         0         0         0         0         0         0 <td>GROSSB</td> <td>SLOCK</td> <td></td> <td>Adjuste</td> <td>Adjusted upto 31.3.2011 on account of</td> <td>2011 on acc</td> <td>count of</td> <td>NET BLOCK</td> <td>LOCK</td>	GROSSB	SLOCK		Adjuste	Adjusted upto 31.3.2011 on account of	2011 on acc	count of	NET BLOCK	LOCK
1.4.2011       Additions       Sale/ Adj.       31         1446592       0       1446592       0       0       0         1446592       0       413374       0       0       0       0         1446592       0       480114       0       0       0       0       0         143374       0       293174       0       0       0       0       0         120111       0       13374       0       0       0       0       0         1210       2633254       0       0       0       0       0       0       0         1210       2633254       0       0       0       0       0       0       0       0       0       0       0       0       0       0       0       0       0       0       0       0       0       0       0       0       0       0       0       0       0       0       0       0       0       0       0       0       0       0       0       0       0       0       0       0       0       0       0       0       0       0       0       0       0		year	As on	Ċ	Depreciatio	Capital	- 	As on	As on
1446592       0       0 $413374$ 0       0       0 $413374$ 0       0       0       0 $293174$ 0       0       0       0 $293174$ 0 $480114$ 0       0       0 $293174$ 0 $480114$ 0       0       0 $2933254$ 0 $2633254$ 0       0       0 $2633254$ 0 $2633254$ 0       0       0 $2123233254$ 0 $2633254$ 0       0       0 $212313$ 0 $2731$ 0       0       0       0 $27312$ 0 $2731$ 0       0       0       0 $71276$ 0 $32803$ 0       0       0       0       0       0       0       0       0       0       0       0       0       0       0       0       0       0       0       0       0       0       0       0       0       0       0       0       0       0       0       0       0       0 <t< th=""><th>Additions</th><th>àale/ Adj.</th><th>31.3.2012</th><th>Grant</th><th>L</th><th>Fund</th><th>lotal</th><th>31.3.2012</th><th>31.3.2011</th></t<>	Additions	àale/ Adj.	31.3.2012	Grant	L	Fund	lotal	31.3.2012	31.3.2011
1446592       0       0       0 $413374$ 0       0       0 $293174$ 0       0       0 $413374$ 0       0       0 $293174$ 0       0       0 $480114$ 0 $480114$ 0       0 $233254$ 0       0       0       0 $2633254$ 0       0       0       0 $9182$ 0       0       0       0 $9182$ 0       0       0       0 $9182$ 0       0       0       0 $9182$ 0       0       0       0 $71276$ 0       0       0       0 $85936999900$ 0       0       0       0 $186314$ 0       0       0       0 $1355769$ 0       0       0       0 $1355769$ 0       0       0       0 $1352743       0       132805       0       0       0         1997243       0       2276713       0  $									
413374       0       0       0 $293174$ 0       0       0 $480114$ 0       0       0       0 $480114$ 0       0       0       0       0 $293354$ 0 $2633254$ 0       0       0       0 $2633254$ 0 $9182$ 0       0       0       0 $9182$ $9182$ 0 $0182$ 0       0       0 $9182$ $9182$ $00$ $0$ 0       0       0       0 $9182$ $0$ $9182$ $0$ $0$ $0$ $0$ $0$ $0$ $0$ $116314$ $0$ $32805$ $0$ $0$ $0$ $0$ $0$ $0$ $0$ $0$ $0$ $0$ $0$ $0$ $0$ $0$ $0$ $0$ $0$ $0$ $0$ $0$ $0$ $0$ $0$ $0$ $0$ $0$ $0$ $0$ $0$ $0$ $0$ $0$ $0$ $0$ $0$ $0$		0	1446592	0	1443405	3186	1446591	1	1
$\begin{array}{ c c c c c c c c c c c c c c c c c c c$		0	413374	0	413229	144	413373	1	1
480114       0 $0$ 0       0 $2633254$ 0       0       0       0 $2633254$ 0       0       0       0 $29363$ 0       0       0       0 $29363$ 0       0       0       0 $9182$ 0       0       0       0 $9182$ 0       0       0       0 $2731$ 0       0       0       0 $41276$ 0       0       0       0 $41276$ 0       0       0       0 $78309$ 0       0       0       0 $186314$ 0       0       0       0 $186314$ 0       0       0       0 $1355769$ 0       0       0       0 $1355743$ 0       0       0       0 $1355763$ 0       0       0       0 $1355743$ 0       0       0       0 $145172$ 0       0       0       0 $1997243$		0	293174	0	290559	2614	293173	1	1
2633254       0       0       0 $29363$ 0       0       0 $29363$ 0       0       0 $29363$ 0       0       0 $9182$ 0       0       0 $9182$ 0       0       0 $9182$ 0       0       0 $9182$ 0       0       0 $2731$ 0       0       0 $41276$ 0       0       0 $41276$ 0       0       0 $1863030$ 0       0       0 $186314$ 0       0       0 $1325769$ 0       0       0 $1325769$ 0       0       0 $1325769$ 0       0       0 $1325769$ 0       0       0 $1325769$ 0       0       0 $1325743$ 0       0       0 $1997243$ 0       0       0 $1997243$ 0       0       0 $1997243$ 0       0 <td></td> <td>0</td> <td>480114</td> <td>0</td> <td>480113</td> <td>0</td> <td>480113</td> <td>1</td> <td>1</td>		0	480114	0	480113	0	480113	1	1
$ \begin{array}{ c c c c c c c c c c c c c c c c c c c$		0	2633254	0	2627306	5944	2633250	4	4
$\begin{array}{ c c c c c c c c c c c c c c c c c c c$									
$\begin{array}{ c c c c c c c c c c c c c c c c c c c$		0	29363	0	29362	0	29362	1	1
$\begin{array}{ c c c c c c c c c c c c c c c c c c c$		0	9182	0	9181	0	9181	1	1
41276       0       0       0 $578146$ 0 $578146$ 0       0 $578146$ 0 $32805$ 0       0 $1355769$ 0 $32805$ 0       0 $1355769$ 0 $32805$ 0       0 $1355769$ 0 $0$ $0$ $0$ $1355769$ 0 $0$ $0$ $0$ $1355769$ $0$ $0$ $0$ $0$ $1355769$ $0$ $0$ $0$ $0$ $1355769$ $0$ $0$ $0$ $0$ $1355769$ $0$ $0$ $0$ $0$ $145172$ $0$ $0$ $0$ $0$ $1997243$ $0$ $0$ $0$ $0$ $1164324$ $0$ $0$ $0$ $0$ $1221513$ $0$ $0$ $0$ $0$ $1257833$ $0$ $0$ $0$ $0$ $1578333$ $0$ $0$ $0$ $0$ $1576343$		0	2731	0	2730	0	2730	1	1
$ \begin{array}{ c c c c c c c c c c c c c c c c c c c$		0	41276	0	41273	0	41273	3	3
$ \begin{array}{ c c c c c c c c c c c c c c c c c c c$									
$\begin{array}{ c c c c c c c c c c c c c c c c c c c$									
59363009       0       32805         186314       0       0       0         1355769       0       0       0         1355769       0       0       0         1355769       0       0       0         1355769       0       0       0         1355769       0       0       0         1355713       0       0       0         1997243       0       0       0         1997243       0       0       0         1164324       0       0       0         1220513       0       0       0         23151       0       0       0         2576333       0       0       0         1571054       0       0       0         1571054       0       0       0		0	578146	0	578145	0	578145	1	1
186314       0       0       0         1355769       0       0       0         1355769       0       0       0         1355769       0       0       0         1355769       0       0       0       0         1355769       0       0       0       0         145172       0       145172       0       0       0         1997243       0       164324       0       0       0       0         1       2272713       0       0       0       0       0         224684       0       32151       0       0       0       0         32151       0       32151       0       0       0       0         5768383       0       0       0       0       0       0	598380309	32805	624114	0	563336	60777	624113	-	1
1355769       0       0       0         132096       0       132096       0       0         145172       0       145172       0       0       0         197243       0       1997243       0       0       0       0         197243       0       164324       0       0       0       0       0         120513       0       2272713       0       0       0       0       0       0       0       0       0       0       0       0       0       0       0       0       0       0       0       0       0       0       0       0       0       0       0       0       0       0       0       0       0       0       0       0       0       0       0       0       0       0       0       0       0       0       0       0       0       0       0       0       0       0       0       0       0       0       0       0       0       0       0       0       0       0       0       0       0       0       0       0       0       0       0       0       0		0	186314	0	186313	0	186313	-	1
132096       0       0         145172       0       0         145172       0       0         1997243       0       0         1997243       0       0         1164324       0       0         2272713       0       0         224684       0       0         32151       0       0         5768383       0       0         1571054       0       0         534644       0       0		0	1355769	0	1327794	60777	1388571	-32802	3
145172       0       0       0         1997243       0       0       0         1997243       0       0       0         1164324       0       0       0         2272713       0       0       0         23151       0       0       0         32151       0       0       0         5768383       0       0       0         1571054       0       0       0		0	132096	0	132095	0	132095	1	1
1997243       0       0       0         1164324       0       0       0         2272713       0       0       0         24684       0       0       0         24683       0       0       0         32151       0       0       0         5768383       0       0       0         1571054       0       0       0		0	145172	0	145171	0	145171	-	1
1164324     0     0       2272713     0     0       24684     0     0       32151     0     0       5768383     0     0       1571054     0     0		0	1997243	0	1988755	8487	1997242	-	1
2272713     0     0       24684     0     0       24683     0     0       32151     0     0       5768383     0     0       1571054     0     0       5346474     0     0		0	1164324	0	921186	243137	1164323	-	-
24684 0 0 0 0 0 0 0 0 0 0 0 0 0 0 0 0 0 0 0		0	2272713	0	2233238	39474	2272712	-	1
ipment     32151     0     0       5768383     0     0     0       Peridicals     1571054     0     0		0	24684	0	21557	3126	24683	-	-
5768383         0         0         0         0         0         0         0         0         0         0         0         0         0         0         0         0         0         0         0         0         0         0         0         0         0         0         0         0         0         0         0         0         0         0         0         0         0         0         0         0         0         0         0         0         0         0         0         0         0         0         0         0         0         0         0         0         0         0         0         0         0         0         0         0         0         0         0         0         0         0         0         0         0         0         0         0         0         0         0         0         0         0         0         0         0         0         0         0         0         0         0         0         0         0         0         0         0         0         0         0         0         0         0         0         0         0 </td <td></td> <td>0</td> <td>32151</td> <td>0</td> <td>26966</td> <td>5184</td> <td>32150</td> <td>-</td> <td>-</td>		0	32151	0	26966	5184	32150	-	-
Peridicals         1571054         0         0         0         0         0         0         0         0         0         0         0         0         0         0         0         0         0         0         0         0         0         0         0         0         0         0         0         0         0         0         0         0         0         0         0         0         0         0         0         0         0         0         0         0         0         0         0         0         0         0         0         0         0         0         0         0         0         0         0         0         0         0         0         0         0         0         0         0         0         0         0         0         0         0         0         0         0         0         0         0         0         0         0         0         0         0         0         0         0         0         0         0         0         0         0         0         0         0         0         0         0         0         0         0		0	5768383	0	5468970	299408	5768376	7	7
1571054 0 0 2346474 0									
		0	1571054	0	1190556	380497	1571053	~	-
	6316474 0	0	6316474	0	5226417	1090056	6316473	1	1
Total B&P 7887528 0 0 7		0	7887528	0	6416973	1470553	7887526	2	2

WORKING DETAILS OF ASSETS

					A.0	0 10 otan ba	2011 22 22	30 401100		100
		RECOSE	DECUCA		Adjust			count of		
Particulars of Assets	As on	For th	For the year	As on	1	Depreciatio	Capital	Totol	As on	As on
	1.4.2011	Additions	Sale/ Adj.	31.3.2012	Grant	L	Fund	lotal	31.3.2012	31.3.2011
D. Buildings										
1. International Centre	866648	0	0	866648	0	475776	390871	866647	-	-
2. Electric -Sub-station	253268	0	0	253268	0	122651	130616	253267	1	1
3. Doc. Building	1868543	0	0	1868543	0	944625	923917	1868542	L	1
4. Kitchen Block	221595	0	0	221595	0	115527	106067	221594	L	1
5. International Hostel	3816583	0	0	3816583	0	1275588	2540994	3816582	L	1
6. Additional Storey-Doc.Centre	1966256	0	0	1966256	0	690469	1275786	1966255	1	1
7. Recreation Facilities	282726	0	0	282726	0	124851	157874	282725	1	1
8. Qrs. For Faculty/HW/S.O.	1286781	0	0	1286781	0	402438	884342	1286780	1	1
9. Qrs. For P.D.	751798	0	0	751798	0	235122	516675	751797	1	1
10.Compound Wall & gate	5688	0	0	5688	0	2510	3177	5687	1	1
11. Replacement of New Hostel	130265	0	0	130265	0	130264	0	130264	1	1
12.Fencing land	83590	0	0		0	83589	0	83589	1	1
13.Compound wall	150425	0	0	150425	0	150424	0	150424	1	1
14.Badminton Court	468930	0	0		0	207078	261851	468929	1	1
15.Water Sump	54417	0	0	54417	0	54416	0	54416	L	1
Total Buildings	12207513	0	0	12207513	0	5015328	7192170	12207498	15	15
Open well & Pipelines										
1. Borewell	13601	0	0	13601	0	13600	0	13600	1	1
2. Open well	72619	0	0	72619	0	72618	0	72618	L	1
Total Wells	86220	0	0	86220	0	86218	0	86218	2	2
C F L					(					
	ZZACI.	0	0	ZZAGI	Ο	/ U3	8890	LZAGI.		
G. Electric Installations										
1. Street Lights	111796	0	0	111796	0	111795	0	111795	1	1
2.Laying of Cables	36843	0	0	36843	0	36842	0	36842	-	-
3. Rewiring of Hostel	37602	0	0	37602	0	37601	0	37601	1	1
4. Electrification of Badminton Court	52251	0	0	52251	0	52250	0	52250	-	~
Total Ele.Installations	238492	0	0	238492	0	238488	0	238488	4	4

		Gross Block	Block		ď	Depreciation	Ļ				Ad	Adjustment on account of	account of				
Name of the Accet	Ac on	, itit	Sale/		Ac on	Dato	Eor tho	Totol		Conitol Eurod		Grants	its		Total	Net Block as	Net Block as
	1.04.2011	Additions/ Adjustment	Adjustme nt	Total				tment			Upto 31.31.11	For 2011-12	Adjustme nt	Total	(9+10+13)	on 31.3.2012	on 31.3.2011
(1)	(2)	(3)	(4)	(5)	(9)		(2)	(8) (9)		(10)	(11)	(10)	(12)	(13)	(14)	(15)	(16)
Modernisaiton of nisiet																	
Buildings	18943273		419805	19363078	827279	2.50	10495	83	837774 1	18115993	0	0		0	18953767	409311	1
A Block	282377			282377	51182	2.50	5780	Ś	56962	0	0	0		0	56962	225415	231195
B Block	1675990			1675990	12454	2.50	387	-	12841	1648067	0	0		0	1660908	15082	15469
C Block	4140639	55306		4195945	28553	2.50	23118	2	51671	742686	2500000	0		2500000	3294357	901588	869400
DEF Block (Gr.Floor)	20347745			20347745	242903	2.50	0	24.	242903 2	20104841	0	0		0	20347744	1	1
DEF Block (addl.floor)	30860000	2700307		33560307	0	2.50	1508		1508	0	30860000	2640000	0	33500000	33501508	58799	0
Security Block	509207			509207	8505	2.50	0		8505	500701	0	0		0	509206	1	1
Training Building	32395605	5829832		38225437	952991	2.50	145227	109	1098218 1	14270000	11363524	5829832		17193356	32561574	5663863	5809090
Staff Quarters	540260			540260	79968	2.50	10020	œ	89988	59508	0	0		0	149496	390764	400784
VIP Guest House	84032			84032	1050	2.50	0		1050	82981	0	0		0	84031	1	1
SENDOC Building	2521117			2521117	58085	2.50	13458	7	71543	1777664	147044			147044	1996251	524866	538324
Ducts & Drains	358222			358222	4478	0.00	0		4478	353743	0	0		0	358221	1	1
Borewell/Pumpset	190013	0		190013	35477	2.50	2515	3	37992	53921	0	0		0	91913	98100	100615
External Drainage	514157			514157	1875	0.00	0		1875	512281	0	0		0	514156	1	1
Internal Roads	6060480			6060480	0	0.00	0		0	3171750	2308000			2308000	5479750	580730	580730
Infrastructure	2734862		811603	3546465	0	0.00	0		0	1158784	0	0		0	1158784	2387681	1576078
Landscaping	4430730	0		4430730	405379	2.50	49780	45	455159	2034143	0	0		0	2489302	1941428	1991208
Furniture & Fixtures	5410659	310149		5720808	1132590	10.00	90986	122	223576	2740825	937530			937530	4901931	818877	599714
Electric Sub-Station	8215816			8215816		2.50	209	78	787349	7420314	0	0		0	8207663	8153	8362
Equipment	4576357	0		4576357	1823153	15.00	73292	189	896445	2264590	0	0		0	4161035	415322	488614
Hostel Equipment	869612	669500		1539112	103273	15.00	104636	20	207909	738269	0	0		0	946178	592934	28070
Garden Equipment	6466			6466	-	15.00	93		3813	2129	0	0		0	5942	524	617
Auditorium	51000			51000	10821	0.00	0	£	10821	40178	0	0		0	50999	1	1
Canteen Facilities	120069	0	124566	244635	_	10.00	13014	e	37241	90267	0	0		0	127508	117127	5575
A.V. Equipment	712600			712600	230724	0.00	0	23	230724	481875	0	0		0	712599	-	1
Solar System	1353593			1353593		60.00	886	48	484894	868109	0	0		0	1353003	590	1476
Air Conditioners	2234161			2234161	430751	0.00	0	43	430751	417497	1385912		0	1385912	2234160	-	-
EPABX	1578830			1578830	71079	25.00	163	7	71242	1507101	0	0		0	1578343	487	650
DEF I Floor	13464427	0		13464427	429043	2.50	22970	45.	452013	8223407	3893179	0		3893179	12568599	895828	918798
Compound Wall	4499505	0	55564	4555069	-15699	2.50	6299	'	-9400	4318791	0	0		0	4309391	245678	196413
Dining Halls	7702015			7702015	613882	2.50	32722	64	646604	5779270	0	0		0	6425874	1276141	1308863
CRMA Project	0		_	63960	0		0	_	0	0	0	63960		63960	63960	0	0
RCTP Project	0	423735		423735	0		0		0	0	0	423735		423735	423735	0	0
TOTAL	177383819	177383819 10052789	1411538 188848146	188848146	8838891	_	607558	0 944	9446449	99479685	53395189	8957527	0	62352716	171278850	17569296	15670054

ASSETS	
FIXED	
-	
- (q	
8(b) -	
-	

1.0 V	Additions/ Adjustment (3) (3) 0 0 0 0 0 0 3200 174993 901670	Sale/ Adjustme nt	ł					_			the c	0		Total	Net Block as	Net Rlock as
	Addustment (3) (3) (3) 0 0 0 0 0 0 0 0 0 0 0 0 0 0 0 0 0 0 0		ŀ			Eor tho		Totol Co	Dana lotio		Grants	0				
	(3) 320 17499 90167	(4)	lotal	1.4.11	Vale %		tment IC			Upto 31.31.11	For / 2011-12	Adjustme nt	Total	(9+10+13)	on 31.3.2012	on 31.3.2011
8	320 17499 90167	E	(5)	(9)		(2)	(8)	(6)	(10)	(11)	(10)	(12)	(13)	(14)	(15)	(16)
	320 17499 90167				╞											
	320 17499 90167		3202113	1151218	15	27923	11	1179141	1531420	333321	0		333321	3043882	158231	186154
	320 17499 90167		642699	131330	10	0	1	131330	218821	292547	0		292547	642698	1	-
	320 17499 90167		116597	49073	25	0		49073	67523	0	0		0	116596	1	-
	17		99139	0	0	0		0	99138	0	0		0	99138	1	-
			4705220	377032	7.5	31948	4	408980	2645334	1256878	0		1256878	4311192	394028	422776
- -			3419952	285224	7.5	85721	3	370945	843758	1148019	0		1148019	2362722	1057230	967958
_			14551777	6672688	60 9	918682	75	591370	3266334	3081619	0		3081619	13939323	612454	629466
			950954	704659	60	112	7	704771	79136	166973	0		166973	950880	74	186
Printers for Computers 302667	0		302667	189586	60	28865	2	218451	19754	45219	0		45219	283424	19243	48108
Computer Tables 429259	0		429259	86671	10	21641	1	108312	126182	0	0		0	234494	194765	216406
Computer Software 1841222	29950		1871172	1033251	60	19122	10	052373	584771	221280	0		221280	1858424	12748	1920
Electronic Publications 1925915	0		1925915	0	0	0		0	917165	1008750	0		1008750	1925915	0	5
Servers 1424607	0		1424607	158244	60	63218	2	221462	1080200	80800	0		80800	1382462	42145	105363
Networking 1082269	113400		1195669	421475	60	74059	4	495534	322502	328260	0		328260	1146296	49373	10032
Website 389118			389118	0	0	0		0	352443	36675	0		36675	389118	0	
Consumables 743579			743579	154766	0	0	1	54766	243925	344888	0		344888	743579	0	5
Bar Coding 59500			59500	0	0	0		0	59500	0	0		0	59500	0	5
Bandwidth 1388009	0		1388009	555227	100	0	2	555227	0	832782	0		832782	1388009	0	5
TOTAL 36194733	1223213		37417946	11970444	-	1271291	132	13241735	12457906	9178011	0		9178011	34877652	2540294	2588372
Schedule 8(a) Total 36892552	0		36892552	26439948		0	264	26439948	9669419	0	0		0	36109367	783185	783185
GRAND TOTAL 250471104	11276002		263158644	47249283		1878849	491.	49128132	121607010	62573200	8957527	0	71530727	242265870	20892775	19041611
Works-in-progress:																
Additional Floor over																
D.E & F Blocks 3086000	0		30860000	0				0	0	30860000	0		30860000	30860000	0	5
Total WIP 30860000	8698000		30860000	0	-	-	_	0	0	30860000	0		30860000	30860000	0	
GRAND TOTAL   281331104	19974002		294018644	47249283	4	1878849	491.	49128132 1	121607010	93433200	8957527	0	102390727	273125869.5	20892775.48	19041611

SCHEDULES FORMING PART OF BALANCE SH	HEET AS A	T 31st MAR	CH 2012 (Amoun	t - Rs.)
SCHEDULE 9 - INVESTMENT FROM EARMARKED/ENDOWMENT FUNDS	2011	1-12	2010	)-11
1. In Government Securities			C	
2. Other approved Securities			C	
3. Shares			0	
			-	
4. Debentures and Bonds			0	
5. Subsidiaries and Joint Ventures			C	
6. Others (to be specified)			C	
TOTAL	(	)	C	
SCHEDULE 10 - INVESTMENTS - OTHERS	2011	1-12	2010	)-11
1. In Government Securities			C	)
2. Other approved Securities			C	)
3. Shares			C	)
4. Debentures and Bonds			C	
5. Subsidiaries and Joint Ventures			C	
6. Others (to be specified)			0	
6. Others (to be specified)	(	<u> </u>		
		-		
SCHEDULE 11 - CURRENT ASSETS, LOANS, ADVANCES ETC.	2011	1-12	2010	)-11
A. CURRENT ASSETS:				
1. Inventories:				
a) Stores and Spares		0		0
b) Loose Tools		0		0
c) Stock-in-trade				
,				
Finished Goods				
Work-in-progress				
Raw Materials				
2. Sundry Debtors:				
a) Debts Outstanding for a period exceeding six months			19744344	
b) Others		60329049	27335888	47080232
3. Cash balances in hand (including cheques / drafts and imprest)		666711		25854
4. Bank Balances:				
a) with Scheduled Banks:				
- On Current Accounts	10045165		14817556	
F F			58530000	
- On Deposit Accounts (includes margin money)	54000000	68060404		76078996
- On Savings Accounts	4015239	00000404	2731440	10010990
b) With non-Scheduled Banks:				
- On Current Accounts		0	0	0
<ul> <li>On Deposit Accounts (includes margin money)</li> </ul>		0	0	0
- On Savings Accounts		0	0	0
5. Post Office-Savings Accounts				0
TOTAL (A)		129056164		123185082
SCHEDULE 11 - CURRENT ASSETS, LOANS, ADVANCES ETC. (Contd.)	2011	1-12	2010	)-11
B. LOANS, ADVANCES AND OTHER ASSETS:	201			,
1. Loans:				
a) Staff	137302		244576	
<ul><li>b) Other Entities engaged in activities/ objectives similar to</li></ul>				
that of the Entity	0		0	
c) Other (specify)	0	137302	0	244576
2. Advances and other amounts recoverable in cash or in kind or for				
value to be received:				
a) On Capital Account	971889		2383427	
b) Prepayments	0		0	
		0000700		4004500
c) Others	1360893	2332782	1978172	4361599
3. Income Accrued:				
a) On Investments from Earmarked / Endowment Funds	0		0	
b) On Investments - Others	0		0	
c) On Loans and Advances	274166		351206	
d) Others (includes income due unrealised - Rs.	0	274166	0	351206
4.Expenditure on Projects under progress				
5. Incometax / TDS		3136307		2667281
		5880557	[	7624662
TOTAL (B) TOTAL (A + B)		134936721		130809744

CHEDULE 12 - INCOME FROM SALES / SERVICES	201	1 1 2	(Amour 201	<i>,</i>
CHEDULE 12 - INCOME FROM SALES / SERVICES	201	1-12	2010	J-11
1) Income from Sales				
a) Sale of Finished Goods	0		0	
b) Sale of Raw Material	0		0	
c) Sale of Scraps	0		0	
2) Income from Services	0		Ű	
a) Labour and Processing Charges				
b) Professional / Consultancy Services: Projects completed	0		0	
Projects in progress	0		0	
c) Agency Commission and Brokerage	0		0	
d) Maintenance Services (Equipment / Property)	0		0	
e) Others (Specify)	0	0	· · · · ·	
TOTAL	0	0	0	
CHEDULE 13 - GRANTS / SUBSIDIES		1-12	201	0-11
revocable Grants & Subsidies Received)				
1) Central Government	0		0	
,	0		0	
2) State Government (s)	0		· ·	
3) Government Agencies Ministries/Deptts., State Deptts.	196172317		186089539	
4) Institutions / Welfare Bodies	0		0	
5) International Organisations	0		0	
6) Others (Specify)	0	196172317	0	1860895
TOTAL		196172317		1860895
CHEDULE 14 - FEES/SUBSCRIPTIONS	201	1-12	2010	)-11
1) Entrance Fees	0		0	
2) Annual Fees / Subscriptions	1053630		911900	
3) Seminar / Programme Fees	13132743		11696020	
4) Consultancy Fees	0		0	
5) Others:Educational Programmes	0	14186373	0	1260792
TOTAL		14186373		1260792
TOTAL				1200101
	Investme	ent from		
	Earmark	ed Fund	Investment -	Others
CHEDULE 15 - INCOME FROM INVESTMENTS	2011-12	2010-11	2011-12	2010-11
come on Invest. from Earmarked / Endowment Funds transferred to Funds)				
1) Interest				
a) On Govt. Securities	0		0	
,	0	0	0	
b) Other Bonds / Debentures	0	0	0	
2) Dividends:				
a) On Shares	0		0	
b) On Mutual Fund Securities	0	0	0	
3) Rents		0		
4) Others (Specify)		0		
· · · · · ·				
7074		0		
TOTAL		0		

	E FUK I HE FE	RIOD 31st MA	ARCH 2012	
			(Amoun	t - Rs.)
SCHEDULE 16 - INCOME FROM ROYALTY, PUBLICATION ETC.	201	1-12	2010	)-11
1) Income from Royalty	0		0	
2) Income from Publications			83255	
3) Others:Infrastructure facilities	1162268	1162268	1986298	2069553
TOTAL		1162268		2069553
SCHEDULE 17 - INTEREST EARNED	201	1-12	2010	)-11
1) On Term Deposits:				
a) with Scheduled Banks	4912622		3337225	
b) With Non-Scheduled Banks	0		0	
c) With Institutions	0		0	
d) Others	0	4912622	0	3337225
2) On Savings Accounts:				
a) with Scheduled Banks	206405		675787	
b) With Non-Scheduled Banks	0		0	
c) With Institutions	0		0	
d) Others	0	206405	0	675787
3) On Loans:				
a) Employees / Staff	8880		22593	
b) Others	0	8880	0	22593
4) Interest on Debtors and Other Receivables		0		
		0		
TOTAL		<b>5127907</b>		4035605
		5127907		
SCHEDULE 18 - OTHER INCOME	201		2010	
<u>SCHEDULE 18 - OTHER INCOME</u> 1) Profit on Sale / disposal fo Assets:		5127907		
<u>SCHEDULE 18 - OTHER INCOME</u> 1) Profit on Sale / disposal fo Assets: a) Owned assets	0	5127907	0	
<u>SCHEDULE 18 - OTHER INCOME</u> 1) Profit on Sale / disposal fo Assets: a) Owned assets b) Assets acquired out of grants, or received free of cost	0	5127907	0 0	
<u>SCHEDULE 18 - OTHER INCOME</u> 1) Profit on Sale / disposal fo Assets: a) Owned assets b) Assets acquired out of grants, or received free of cost 2) Export Incentives realised	0 0 0	5127907	0	
<u>SCHEDULE 18 - OTHER INCOME</u> 1) Profit on Sale / disposal fo Assets: a) Owned assets b) Assets acquired out of grants, or received free of cost 2) Export Incentives realised 3) Fees for Miscellaneous Services	0 0 0 0	5127907	0 0 0 0	)-11
SCHEDULE 18 - OTHER INCOME 1) Profit on Sale / disposal fo Assets: a) Owned assets b) Assets acquired out of grants, or received free of cost 2) Export Incentives realised 3) Fees for Miscellaneous Services 4) Miscellaneous Income	0 0 0	<b>5127907</b> <b>1-12</b> 159543	0 0	<b>)-11</b> 341025
SCHEDULE 18 - OTHER INCOME 1) Profit on Sale / disposal fo Assets: a) Owned assets b) Assets acquired out of grants, or received free of cost 2) Export Incentives realised 3) Fees for Miscellaneous Services 4) Miscellaneous Income TOTAL	0 0 0 0	5127907	0 0 0 0	)-11
SCHEDULE 18 - OTHER INCOME         1) Profit on Sale / disposal fo Assets:         a) Owned assets         b) Assets acquired out of grants, or received free of cost         2) Export Incentives realised         3) Fees for Miscellaneous Services         4) Miscellaneous Income         TOTAL         SCHEDULE 19 - INCREASE/(DECREASE) IN STOCK OF FINISHED	0 0 0 0 159543	5127907 1-12 159543 159543	0 0 0 341025	0-11 341025 341025
SCHEDULE 18 - OTHER INCOME         1) Profit on Sale / disposal fo Assets:         a) Owned assets         b) Assets acquired out of grants, or received free of cost         2) Export Incentives realised         3) Fees for Miscellaneous Services         4) Miscellaneous Income         TOTAL         SCHEDULE 19 - INCREASE/(DECREASE) IN STOCK OF FINISHED         GOODS & WORK IN PROGRESS	0 0 0 0 159543	<b>5127907</b> <b>1-12</b> 159543	0 0 0 0	0-11 341025 341025
SCHEDULE 18 - OTHER INCOME 1) Profit on Sale / disposal fo Assets: a) Owned assets b) Assets acquired out of grants, or received free of cost 2) Export Incentives realised 3) Fees for Miscellaneous Services 4) Miscellaneous Income TOTAL SCHEDULE 19 - INCREASE/(DECREASE) IN STOCK OF FINISHED GOODS & WORK IN PROGRESS a) Closing Stock	0 0 0 0 159543	5127907 1-12 159543 159543	0 0 0 341025 <b>201</b> 0	0-11 341025 341025
SCHEDULE 18 - OTHER INCOME 1) Profit on Sale / disposal fo Assets: a) Owned assets b) Assets acquired out of grants, or received free of cost 2) Export Incentives realised 3) Fees for Miscellaneous Services 4) Miscellaneous Income TOTAL SCHEDULE 19 - INCREASE/(DECREASE) IN STOCK OF FINISHED GOODS & WORK IN PROGRESS a) Closing Stock - Finished Goods	0 0 0 0 159543	5127907 1-12 159543 159543	0 0 0 341025 <b>2010</b> 0	)-11 341025 <b>341025</b> )-11
SCHEDULE 18 - OTHER INCOME 1) Profit on Sale / disposal fo Assets: a) Owned assets b) Assets acquired out of grants, or received free of cost 2) Export Incentives realised 3) Fees for Miscellaneous Services 4) Miscellaneous Income TOTAL SCHEDULE 19 - INCREASE/(DECREASE) IN STOCK OF FINISHED GOODS & WORK IN PROGRESS a) Closing Stock - Finished Goods - Work-in-progress	0 0 0 0 159543	5127907 1-12 159543 159543	0 0 0 341025 <b>201</b> 0	0-11 341025 341025 0-11
SCHEDULE 18 - OTHER INCOME 1) Profit on Sale / disposal fo Assets: a) Owned assets b) Assets acquired out of grants, or received free of cost 2) Export Incentives realised 3) Fees for Miscellaneous Services 4) Miscellaneous Income TOTAL SCHEDULE 19 - INCREASE/(DECREASE) IN STOCK OF FINISHED GOODS & WORK IN PROGRESS a) Closing Stock - Finished Goods - Work-in-progress b) Less: Opening Stock	0 0 0 0 159543	5127907 1-12 159543 159543	0 0 0 341025 <b>2010</b> 0 0	0-11 341025 341025 0-11
SCHEDULE 18 - OTHER INCOME 1) Profit on Sale / disposal fo Assets: a) Owned assets b) Assets acquired out of grants, or received free of cost 2) Export Incentives realised 3) Fees for Miscellaneous Services 4) Miscellaneous Income TOTAL SCHEDULE 19 - INCREASE/(DECREASE) IN STOCK OF FINISHED GOODS & WORK IN PROGRESS a) Closing Stock - Finished Goods - Work-in-progress	0 0 0 0 159543	5127907 1-12 159543 159543	0 0 0 341025 <b>2010</b> 0	0-11 341025 341025

SCHEDULES FORMING PART OF INCOME & EXPENDITUR	1			
HEDULE 20 - ESTABLISHMENT EXPENSES	2011	-12	2010	)-11
a) Salaries and Wages	32711882		36303441	
b) Allowances and Bonus	1786557		1833465	
c) Contribution to Provident Fund	3101838		3409894	
d) Contribution to Other Fund (Specify)	0		0	
e) Staff Welfare Expenses	290536		314014	
f) Expenses on Employees Retirement and Terminal Benefits	6924086	44814899	9340083	512008
TOTAL	+	44814899		512008
HEDULE 21 - OTHER ADMINISTRATIVE EXPENSES ETC.	2011		2010	
a) Purchases		0		
b) Labour and processing expenses		0		
c) Cartage and Carriage Inwards		0		
d) Electricity and power	2554133		2037993	
e) Water charges	1341908		979520	
f) Insurance	1341906		979520	
	4044000		¥	
g) Repairs and maintenance	1214669		1356135	
h) Excise Duty	0		0	
i) Rent, Rates and Taxes	1114142		1123874	
j) Vehicles Running and Maintenance	1156557		1299820	
k) Postage, Telephone and Communication Charges	732938		855880	
I) Printing and Stationary	729940		818728	
m) Travelling and Conveyance Expenses	341153		557292	
n) Expenses on Seminar / Workshops	0		0	
o) Subscription Expenses (Memberships)	136780		59200	
p) Expenses on Fees (SENDOC)	681011		961799	
q) Auditors Remuneration	100150		64635	
r) Hospitality Expenses	6943776		7944968	
s) Business Development Expenses	292049		86592	
t) Provision for Bad and Doubtful Debts / Advances	0		00002	
u) Irrecoverable Balances Written-off	0		0	
	-		v	
v) Packing Charges	0		0	
w) Freight and Forwarding Expenses	0		0	
x) Distrubution Expenses	0		0	
y) Advertisemetn and Publicity	141119	17480325	154045	183004
(z) Activity expenses - National announced programmes	5199831		2864286	
National sponsored programmes	82908681		76677940	
International programmes	29255385		21184821	
Seminars & Workshops	935757		151671	
Other programmes	0	118299654	0	1008787
Consultancy projects		0		
(aa) Projects against grants		12027344		86320
(ab) Others:Legal expenses	51200	12021344	77750	00020
EC/GC/Society meeting expenses	210612		300425	
Lossness written aff	210612	261812	3580418	3958
TOTAL	0	148069135	3360416	1317698
			DCU 2012	1317090
SCHEDULES FORMING PART OF INCOME & EXPENDITUR	E FUR THE PE	NOD 51St MA		t Da)
			(Amoun	/
HEDULE 22 - EXPENDITURE ON GRANTS, SUBSIDIES ETC.	2011	-12	2010	)-11
a) Grants given to Institutions/ Organisations		0		
b) Subsidies given to Institutions/ Organisations		0		
b) Subsidies given to institutions / Organisations		0		
TOTAL				
HEDULE 23 - INTEREST	2011	-12	2010	)-11
	201		2010	
a) On Fixed Loans	0		0	
	-		*	
	22614	1	< / /h /*	
<ul> <li>b) On Other Loans (including Bank Charges): Bank charges</li> <li>c) Others (Specify)</li> </ul>	<u>32614</u> 0	32614	32262 0	322

#### **SCHEDULE 24 – SIGNIFICANT ACCOUNTING POLICIES**

#### 1. <u>ACCOUNTING CONVENTION</u>

The financial statements are prepared on the basis of historical cost convention, unless otherwise stated and on the accrual method of accounting.

#### 2. **INVENTORY VALUATION**

Inventories are valued at lower of market price or cost basis.

#### 3. <u>FIXED ASSETS</u>

Fixed assets are stated at cost of acquisition inclusive of inward freight, duties and taxes and incidental and direct expenses relating to acquisition.

#### 4. **DEPRECIATION**

4.1. Depreciation in respect of the Assets: Buildings, Books and Periodicals has been charged on written down value at the rates as prescribed by CPWD Rules and the rest of the assets are depreciated at the rates prescribed by Income Tax Act, 1961.

4.2. In respect of additions to fixed assets during the year, depreciation is considered for full year.

4.3. Assets valuing Rs.5,000/- or less each are provided full depreciation.

#### 5. <u>GOVERNMENT GRANTS</u>

5.1 Revenue grants received from Government towards recurring activities are accounted as Income on accrual basis.

5.2 Grants related to specific fixed assets are shown as a deduction from the Gross value of the asset concerned in arriving at its book value.

#### SCHEDULE 25 – NOTES TO ACCOUNTS

#### 1. GRANTS

1.1. Unspent grant of Rs.36,63,191/- towards the capital (non-recurring) expenditure on Resource Centre for Traditional Paintings in Handicrafts (RCTP) and Rs.51,10,247/- towards revenue (recurring) expenditure relating to activities was brought forward from 2010-11 and the same was utilized during the year.

1.2. An amount of Rs.2,82,70,931/- was to be received from different Ministries for various activities executed during the year.

1.3. Recurring including amounts receivable and unspent carried forward from 2009-10 & non-recurring grants received during the year including unspent grant brought forward from previous year, expenditure incurred and unspent balance carried to next year are indicated as below:

Nature of grant	Amount	Expenditure	Unspent
	Rs.	Rs.	Rs.
(a) Recurring grant:			
1.For activities and projects	20,00,41,437	19,61,72,317	38,69,120
Total (a)	20,00,41,437	19,61,72,317	38,69,120
(b) Non-recurring grant:			
1.Resource Centre for Traditional	36,63,191	4,23,735	32.39.456
Paintings			
2.Interiors in Training Building	82,98,000	58,29,832	24,68,168
3. Construction of additional floor over D,	26,40,000	26,40,000	
E & F Guest Rooms Blocks			
Total (b)	1,46,01,191	88,93,567	57,07,624

#### 1. <u>RETIREMENT BENEFITS</u>

2.1. Liability towards gratuity payable on death / retirement of employees is provided on accrual basis. However, necessary provision for the period from the inception to  $31^{st}$  March 1988 is to be made in the accounts.

2.2. Provision for accumulated leave encashment benefit to the employees is made on accrual basis and computed on the assumption that employees are entitled to receive the benefit as at each year end. Provision for the period from the inception to 31<sup>st</sup> March 1988 is, however, to be made.

2.3. Pursuant to the decision taken by the Executive Committee in the 5<sup>th</sup> meeting held on 1<sup>st</sup> February, 2010, accumulations under the fund relating to the Employees retirement benefits were transferred to the separate fund account and the same is administered by a Committee called "Retirement Benefits Fund (RBF) Committee."

#### 3. <u>OTHERS</u>

Land includes an area of 43 acres 8 guntas acquired from private parties at the rate of Rs.4,000/- per acre as directed by the Government of Andhra Pradesh. However, it was enhanced to Rs.12,000/- per acre by the City Civil Court and the differential amount of Rs.8,000/- per acre was deposited into the court by the Institute. This additional amount was capitalized as part of the cost of land. However, on appeal preferred by the Institute before the Hon'ble High Court of Andhra Pradesh, on the advise of the Government of India, the High Court reduced the rate per acre by Rs.2,000/- to Rs.10,000/- per acre. The Hon'ble High Court also directed the Special Deputy Collector to collect the differential amount of Rs.2,000/- per acre (totaling to Rs.1,17,648) from various parties to whom the amounts were paid earlier and make over the same to the Institute.

#### 4. <u>CONTINGENT LIABILITIES</u>

4.1. No provision was made for Rs.6,40,861/- pertains to earlier year towards liability for conveyance allowance payable to employees as the matter is pending for final judgement in the Hon'ble High Court of Andhra Pradesh. Further, notice was given to the employees for discontinuance of conveyance allowance with effect from 13.10.1992.

4.2. Disputed demand from the Commissioner of Customs, Central Excise and Service Tax for Rs.3,88,03,987/- towards payment of service tax for the period from 2004-05 to 2008-09 was received on 28.4.2010. In this connection, an Appeal U/s 86(1) of the Finance Act, 1994 was filed

before South Bench of the Customs, Excise and Service Tax Appellate Tribunal, Bangalore. The Appeal was heard by the Bench 18<sup>th</sup> July, 2012. The Bench considering the submitted facts passed an interim order directing the Institute to deposit an amount of Rs.15.00 lakh on or before 8<sup>th</sup> October, 2012 subject to final disposal of appeal.

#### 5. <u>CAPITAL COMMITMENTS</u>

Estimated value of contracts remaining to be executed on capital account and not provided for (net of advances) was Rs.Nil (Previous year Rs.Nil).

#### 6. <u>CURRENT ASSETS, LOANS AND ADVANCES</u>

In the opinion of the Management, the current assets, loans and advances have a value on realization in the ordinary course of business, equal at least to the aggregate amount shown in the Balance Sheet.

#### 7. <u>TAXATION</u>

In view of there being no taxable income under Income-tax Act 1961, no provision for Income Tax has been considered necessary.

#### 8. <u>REMUNERATION TO AUDITORS</u>

As Auditors

_	Taxation matters	Rs. Nil
_	For Management services	Rs. Nil
_	For certification	Rs.27,575/-

- **9.** Schedules 1 to 25 are annexed to and form an integral part of the Balance Sheet as at 31<sup>st</sup> March 2012 and the Income and Expenditure Account for the year ended on that date.
- **10.** Corresponding figures for the previous year have been regrouped / rearranged, wherever necessary

Admn. & Accounts Officer Chief Administrative Officer Director General

For Satyanarayana & Co., Chartered Accountants (Firm Regn. No.S-3680)

Place: Hyderabad Date : 21<sup>st</sup> September, 2012 Sd/-J. Jagannadha Rao Partner Membership No.06239

NATIONAL INSTITUTE FOR MICRO, SMALL AND MEDIUM ENTERPRISES, HYDERABAD 500045 RECEIPTS AND PAYMENTS FOR THE YEAR ENDING 31st MARCH 2012
-------------------------------------------------------------------------------------------------------------------------------------------

				(Amount - De	+ _ De \
		L - NS.)			L - NS.)
KECEIPIS	21-1102	2010-11	PAYMENIS	Z1-110Z	11-0102
I. OPENING BALANCES			I. EXPENSES		
(a) Cash in hand	25854	76032	(a) Establishment Expenses:		
(b) Bank balances:			(i) Pay and allowances	29448742	33179624
(i) Incurrent accounts			(ii) Contribution to EPF	2813370	3111339
Andhra Bank	12493	506236	(iii) EL encashment in service	177634	0
Andhra Bank, S.R.Nagar	9018340	268039	(iv) Allowances and Bonus	1756557	1791965
State Bank of India, Yellareddyguda	28516	56643	(v) Staff welfare	290536	314014
SBI, Balkampet	5758208	435115	(vi) Encashment of EL on superannuation	2723868	2909295
(ii) In deposit accounts	58530000	21000000	(vii) Death-cum-Retirement Gratuity	4200218	6337143
(iii) In Savings accounts:			Total I(a)	41410925	47643380
Andhra Bank (IGNOU)	547051	7870	(b) Administrative Expenses:		
State Bank of India, Balkampet	2176519	3319000	(i) Travelling expenses	80013	219714
State Bank of India, Yellareddyguda	7869	58784	(ii) EC/GC/Society meeting expenses	210612	300425
Total I (b)	76078996	25651687	(iii) Audit Fees (including internal audit)		49635
Total I	76104850	25727719	(iv) Advertisement & Publicity	141119	154045
II. GRANTS RECEIVED			(v) Rent, Rates and Taxes	16609	23874
(a) From Government of India:			(vi) Repairs and Maintenance	1019338	1353669
1. Non-recurring-M/o.MSME	0	19636000	(vii) Legal Expenses	51200	77750
2.M/o.MSME for ToTs/EDPs/ESDPs	111121800	103523360	(viii) Office expenses and stationery	302391	340771
3.M/o.HI&Public Enterprises	2064000	8256000	(ix) Bank charges	26337	32263
4.DGE&T, M/o.Labour & Employment	684000	2057400	(x) Property Tax	1097533	0
5.DC(MSME)	2314000	5688000	Total I(b)	2945152	2552146
6.Deptt.of Science & Technology	770000	717500			
7.M/o.Food Processing Industries	4100000	6600000	6600000 (c) Activity Expenses:		
8. Ministry of External Affairs	39336659	28105293	(i) National Announced Programmes	4113303	580186
9. Ministry of Finance	720000	950000	(ii) National Sponsored Programmes	63449869	51230651
10.DC(Handlooms), M/o.Textiles	2200000	6504200	(iii) International Programmes	29255385	21118640
11.KVIC, Mumbai, M/o.MSME	1590593	0	(iv) Seminar and Workshops	935757	151671
12.DC(Handicrafts)	155880	3725000	(v) Research & Consultancy Projects	547590	191096
Total II(a)	165056932	185762753	Total I(c)	98301904	73272244

(b) From State Governments:       34         1.Industries Deptt., Kerala       34         2.Industries Deptt., Andhra Pradesh       34         (c) From Other Sources       4         1.NMDC       4         2.NBCFDC, New Delhi       4         3.APSFC, Andhra Pradesh       4         4.SBI, Mumbai       5					
ierala 3 ndhra Pradesh 3 fotal II(b) 3 hi adesh adesh			(d) Comon Essential Services:		
Indhra Pradesh Total II(b) 3 hi adesh	34,0000	0	(i) Business development expenses	292646	91269
Total II(b) 3		664501	(ii) Photo and video charges	55901	70048
hi adesh	3450000	664501	(iii) Xerox charges	259487	232105
			(iv) Training of Faculty in India		23173
2.NBCFDC, New Delhi 3.APSFC, Andhra Pradesh 4.SBI, Mumbai 5.NARARD	480300	513450	(v) Postage and telegrams	273170	219268
3.APSFC, Andhra Pradesh 4.SBI, Mumbai 5.NARARD	0	33750		2318850	2037993
4.SBI, Mumbai 5 NARARD	0	189000	(vii) Water charges	1135423	977420
5 NARARD	0	450000	(viii) House keeping expenses	928133	1064248
	0	110000	(ix) Catering charges	5348419	5054986
Total II(c)	480300	1296200	(x) Printing and binding charges	393404	529161
Total II 1689	168987232	187723454	(xi) SENDOC expenses	13283	4332
			(xii) CCIT expenses	620700	912407
III. INCOME ON INVESTMENTS FROM			(xiii) Membership with others	136780	59200
(a) Earmarked/Endowment Funds		0	(xiv) Telephones	368030	470012
(b) Own Funds		0	(xv) Vehicles hire charges	1015461	1010061
Total III		0		13159687	12755683
IV. INTEREST RECEIVED			TOTAL I	155817668	136223453
(a) On Bank Accounts 51	5112919	4013012	II. PAYMENTS MADE AGAINST FUNDS		
(b) Loans, Advances, etc.	167260	136732	FOR VARIOUS PROJECTS		
Total IV 52	5280179	4149744	1. CRMA (DC Handlooms sponsored)	2261060	933216
			2. RCTPaintings (DC Handicrafts Project)		1240809
V. OTHER INCOME			(including Rs.40939 non-recurring exp.)	2589809	
(a) From Activities:			3. IPFC {DC(MSME sponsored)		3728772
(i) National Announced Programmes 82	8221440	4050150	(include Rs.2517531 non-recurring exp)	1162900	
(ii) National Sponsored Programmes 5	928902	5236833	4. Mubarakpur Handloom Cluster (DC-		
	115000	671840		1983796	1504833
SS	1670945	0	5. F		
(viii) Research/Counsultancy Projects	861968	0	Handlooms sponsored)	3383384	3050871
			TOTAL II	11380949	10458501
Total V (a) 117	11798255	9958823	9958823 III. INVESTMENTS AND DEPOSITS MADE		
			(a) Out of earmarked/endowment funds	0	0
(b) Others			(b) Out of Own funds	0	0
(i) Library Membership Fee 5	002066	911900	Total III	0	0
(ii) Subscription/scale of publications	62930	83255			
(iii) Infrastructure services 11	1162268	1986298			
(iv) Licence Fee for Quarters	93327	89921			
(vi) Sale of scrap		12000			
	2603754	5722138			
(vii) Prior period income	611	63431			
(viii) Application fee for posts	1000	8000			

RECEIPTS	2011-12	2010-11	PAYMENTS	2011-12	2010-11
(ix) IPFC Membership Fee	161927	312512	IV.EXPENDITURE ON FIXED ASSETS AND		
(x) Application Fee from Partner Institutions	35000	160000	CAPITAL WORKS-IN-PROGRESS		
(xi) Premises Lease	30216	71104	(a) Purchase of Fixed Assets:		
			(i) Furniture	310149	308954
			(ii) Equipment	0	257935
Total V (b)	5141733	9420559	(iii) Hostel Equipment	669500	
			(iv) Additional Floor over D,E & F Blocks	2700307	8698000
(c) Grants Receivables received			(v) Development of Vacant Land	0	156409
(i) KVIC	490000		(vi) Interiors to Training Bldg.	5829832	
(ii) NMDC	607500		(xiii) Periodicals	174993	208444
(iii) NBCFDC	101250		(xiv) Books	3200	61451
(iv) SBI	270000		(xv) Computers	901670	1496955
(v) Govt. of Andhra Pradesh	1604642		(xvi) Printers	0	102138
(vi) Ministry of External Affairs	8146147		(xvii) Computer software	29950	
(vii) DC(Handicrafts)	403310		(xviii) Cabling/Networking	113400	
(viii) DC(MSME)	1300000		(xix) Servers	0	263407
(ix) M/o.Food Processing Industries	622000		(xx) Borewell-Motor	0	48404
(x) DST (through EDI)	105000		Total IV	10733001	11602097
Total V(c)	13649849	0	V. REFUND OF SURPLUS MONEY/		
Total V	30589837	19379382	LOANS		
			(a) To the Government of India:		
			(i) Conveyance Loan	0	0
VI. AMOUNT BORROWED	0	0	(ii) House Building Loan	0	0
			(b) To the State Government	0	0
			(c) To others	0	0
			TOTAL V	0	0
			VI. FINANCE CHARGES (INTEREST)		
VII. OTHER RECEIPTS			(a) Interest on Conveyance Loan	0	0
(a) Loans and Advances to Staff:			(b) Interest on House Building Loan	0	0
			TOTAL VI	0	0
(i) House Building Advance	54730	175060	VII. OTHER PAYMENTS		
(ii) Festival Advance	22800	3900	<ol><li>Outstanding expenses</li></ol>	11940765	7738547
(iii) Temporary advance	30423	38694	(2) Deposits (Participantion in Tenders)	50000	0
(iv) Study Tour advance		27900	(3) Perior period expenses	379065	363832
(v) Tour advance	84499	193359	(4) Study Tour Advance	615	0
(b) Sundry creditors:			(5) CPF Trust	31024	81043
(i) Refundable to MEA		768000	(6) Programme Advance		308381
(ii) Programme Advance.	502656			768000	0
(iii) V.R.Associates, Architects			(8) V.R.Associates, Architects & Engineers	70993	0
(iv) RDS Consulting Architects			TOTAL VII	13240462	8491803

(c) Others: (i) CPF Trust (ii) Salaries payable (iii) DA Arrears payable					
(i) CPF Trust (ii) Salaries payable (iii) DA Arrears payable					
(ii) Salaries payable (iii) DA Arrears payable			VIII. PAYMENTS TO AGENCIES		
(iii) DA Arrears payable	7664	0			
	1527	2780	<ol> <li>Agencies of APEX Programmes</li> </ol>	7180545	0
(iv) Union			2. Partner Institutions	14763235	0
(v) Security Deposits	112454	3842878	TOTAL VIII	21943780	0
(vi) Withheld Salaries	35730	36278			
(vii) LTC Advance	28394	25800	25800 VIII. CLOSING BALANCES		
(viii) LIC		1500	1500 (a) Cash in hand	666712	25854
(viii) Refund of Income Tax on income		784256	784256 (b) Bank balances:		
TOTAL VII	880877	5900405	(1) SBI, Yellareddyguda	11843	12493
			(2) Andhra Bank	4310029	9018340
			(3) Andhra Bank, S.R.Nagar	596498	28516
			(4) SBI, Balkampet	5126795	5758208
			(c) In deposits accounts		58530000
			(1) Andhra Bank, Srinagar Colony Branch	3400000	
			(2) SBI, A.C. Guards Branch	10000000	
			(3) Andhra Bank, S.R.Nagar Branch	10000000	
			(d) In Savings accounts:		
			(1) SBI, Yellareddyguda	1064981	547051
			(2) SBI, Balkampet	2942388	2176519
			(3) Andhra Bank (GNOU)	7869	7869
			TOTAL VIII	68727115	76104850
TOTAL 2	281842975	242880704	TOTAL	281842975	242880704

Sd/-J. Jagannadha Rao Partner Membership No.06239

For Satyanarayana & Co., Chartered Accountants (Firm Registration No.S-3680)

Director General Sd/-

Chief Administrative Officer Sd/-

Admn.& Accounts Officer Sd/-

Place: Hyderabad Date : 21st September, 2012